



Tuesday, 02 August 2011, 9:30 AM (CET+1)

# **Executive Summary**

### Macroeconomics

IMF sees Romania's CPI above 5.0% in 2011, at 3.5% in 2012.

#### - Forey

The euro traded at \$1.4250 at 5:00 p.m. in New York. The EUR/RON traded at 4.2400/4.2420.

## Money Market

RON T/N trading range at 3.84% to 4.44%.

# Equities

## **Domestic**

The BSE closed green, BET-C at +1.69% on lower volumes, with BET gaining 0.72% and BET-FI increasing 1.82%.

RASDAQ-C closed green (+0.63%) on higher volumes, while Tier I gained 1.77%, Tier II lost 1.58%.

#### **Foreign**

U.S. stocks drop as factory report erases rally driven by debt compromise. European stocks decline.

### Commodities

Gold and silver down. Most other major commodities up.

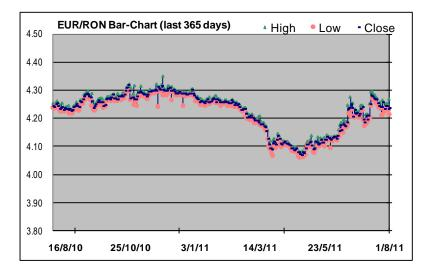
# Market Data (as of 02 August 2011)

(market info sources: Bloomberg Professional Service, www.bvb.ro, www.bse.hu)

## • Forex (as of 2-Aug-11)

FX Rates*	Prv. Day	Min 52W	Max 52W	Ytd	-52W
EUR/RON	4.2355	4.0601	4.3516	4.2900	4.2427
USD/RON	2.9753	2.7352	3.4200	3.2342	3.2216
CHF/RON	3.8129	3.0422	3.7024	1.2430	1.3680
100HUF/RON	1.5754	1.4742	1.6075	1.5343	1.5093

<sup>\*</sup> since Bloomberg is the data source NBR rates will likely differ

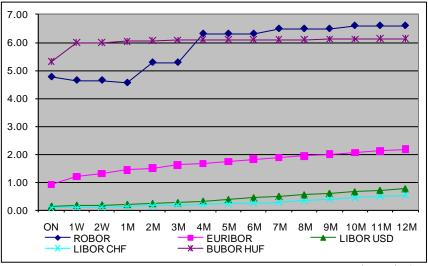


## • Money Markets (valid for 02 August 2011)

Rate	ON	1W	2W	1M	2M	3M	4M	5M	6M	7M	8M	9M	10M	11M	12M
ROBOR*	4.76	4.64	-	4.55	-	5.28	-	-	6.31	-	-	6.49	-	-	6.60
<b>EURIBOR**</b>	0.91	1.19	1.30	1.43	1.50	1.61	1.66	1.74	1.82	1.87	1.93	1.99	2.05	2.11	2.18
LIBOR USD	0.13	0.16	0.17	0.19	0.22	0.26	0.31	0.37	0.43	0.49	0.54	0.59	0.65	0.70	0.76
LIBOR CHF	0.07	0.09	0.11	0.13	0.15	0.18	0.20	0.22	0.24	0.29	0.33	0.38	0.44	0.49	0.53
<b>BUBOR HUF</b>	5.32	6.00	6.00	6.04	6.06	6.09	6.10	6.10	6.10	6.10	6.10	6.13	6.13	6.14	6.14

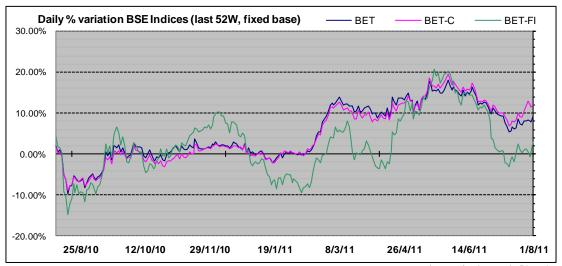
<sup>\*</sup> in the chart below, values for maturities where there is no quote are proxyed by the maximum of the previous and the next maturity

<sup>\*\*</sup> EONIA for ON



(source for the graph: the last table on the page above)

## Equities



(source for the graph: Bloomberg data on BSE indices)

## **Domestic**

Indices (RON)	Last close	1d%	Ytd%	52W%
BET	5,383.51	0.72	3.14	6.10
BET-C	3,276.17	1.69	5.80	10.50
BET-FI	21,982.89	1.82	2.54	-1.74
ROTX	11,153.40	0.90	3.26	7.43
Rasdaq-C	1,685.24	0.63	0.31	-22.64
RAQ-I	1,328.19	1.77	-7.89	-38.14
RAQ-II	3,070.43	-1.58	0.45	-4.13

# **Foreign**

Indices	Last close	1d%	Ytd%	52W%
DJIA (USD)	12,132.49	-0.09	4.86	15.92
S&P 500 (USD)	1,286.94	-0.41	2.31	16.82
Nasdaq-C (USD)	528.46	-0.34	-29.65	-19.60
FTSE 100 (GBP)	6069.9	4.38	1.66	15.44
STOXX 600 (EUR)	262.02	-1.22	-5.41	2.61
BUX (HUF)	21,133.02	-2.24	-1.49	-5.09

Top 5 most	Volume -RON	Volume -	Trades	Last	1d%
traded		shares		price	
FP	24,584,596	47,743,400	491	0.5150	0.98
SIF5	1,482,524	1,093,000	187	1.3600	2.26
SIF3	1,184,988	2,371,000	202	0.5010	3.09
SIF2	769,366	633,500	114	1.2130	1.93
AMO	508,805	23,820,000	733	0.0212	9.28

Trading	BVB	Rasdaq	BUSE	NYSE listed	Nasdaq	LSE	STOXX 600 *
Volumes							
Previous Day	8.10	0.40	43.09	21,647.37	12,813.76	5,033.96	262.02
Ytd Avg.	10.22	0.72	57.09	19,209.31	11,533.90	5,326.73	277.31
(EUR mn)							
МСар	26.65	2.56	20.87	3,326.82	12,307.43	2,584.04	6,564.02
(EUR bn)**							
* 600 stocks from	15 FI	Countries	+ Switze	arland Morway	and Iceland		

<sup>\* 600</sup> stocks from 15 EU countries + Switzerland, Norway and Iceland \*\* For BUSE, NYSE, NSADAQ and LSE only stock listed primarily on that specific market

Best 5	Volume -RON	Volume -	Trades L	Trades Last price	
performers		shares			
MEF	431	500	2	0.8625	15.00
CBC	79,443	16,200	53	5.1800	14.98
STZ	123	500	2	0.2450	13.95
AMO	508,805	23,820,000	733	0.0212	9.28
ART	8,842	4,900	21	1.8550	9.12

Worst 5	Volume -RON	Volume -	Trades Last price		1d%
performers		shares			
ELGS	5,157	15,500	21	0.3206	-5.71
ALT	10,742	246,500	28	0.0420	-4.55
OLT	92,623	55,500	67	1.6160	-4.27
SPCU	1,008	4,000	3	0.2510	-3.46
IMP	912	2,500	5	0.3628	-1.95









#### Commodities

Item (market)	unit	last close	1d%	Ytd%	52W%
Oil (Brent crude)	USD/barrel	116.81	0.06	24.86	39.67
Gold (COMEX)	USD/ounce	1621.7	-0.58	14.46	35.91
Platinum (NYMEX)	USD/ounce	1794.6	0.52	2.30	13.81
Silver (COMEX)	USD/ounce	39.309	-1.99	28.20	116.47
Wheat (CBOT)	USD/bushel	7.2075	0.70	-15.28	-1.17
Corn (CBOT)	USD/bushel	6.8575	2.54	24.40	58.28

## OTP AM - Open-End Funds (as of 29-Jul-11)

Open-end fund	ссу	last NAV/U	1d%	Ytd%	52W%
OTP AvantisRO	RON	6.8500	0.00	4.42	5.22
OTP Obligatiuni	RON	11.1700	0.00	11.25	14.68
OTP ComodisRO	RON	13.5987	0.02	3.68	7.58
OTP Euro Bond	EUR	10.3094	-0.05	2.58	N/A

# Market Highlights (as of 01 August 2011)

#### Forex

The dollar gained 1 percent to \$1.4250 per euro at 5 p.m. in New York, from \$1.4398 June 29. Japan's currency fell 0.6 percent to 77.21 yen per greenback after earlier appreciating to 76.30, the strongest level since March. The yen gained 0.5 percent to 110.03, from 110.54, against the 17-nation currency. The franc advanced 0.2 percent to 78.36 centimes per dollar and reached a record 77.31 centimes. The Swiss currency climbed 1.3 percent to 1.1165 per euro and touched a record 1.1028. (Bloomberg)

EUR/RON opened at 4.2440/4.2460 and closed a bit stronger against euro at 4.2400/4.2420. (ContiCap)

#### Money Market

RON T/N trading range was 3.84%-4.44%. The rest of the FX curve steepened as the short end saw yields higher with the longer end unchanged with 1m +17bp, 3m +6.5bp, 6m +3bp and 9m and 12m unchanged. (ContiCap)

## Equities

#### **Domestic**

The BSE closed green (BET-C, which does not include the SIFs gained 1.69%) on lower volumes and below this year's average volume. BET blue chips increased 0.72% while BET-FI advanced 1.82%.

RASDAQ-C closed green (+0.63%) while Tier I increased 1.77%, Tier II dropped 1.58%. The trading volume was higher but still below 2011's average volume.

### **Foreign**

The S&P 500 lost 0.4 percent to 1,286.94 after climbing 1.2 percent in the first hour of trading and then sinking as much as 1.4 percent. The Dow Jones Industrial Average retreated 10.75 points, or 0.1 percent, to 12,132.49 today after rising 139 points and falling as much as 145 points. The Stoxx Europe 600 Index fell 1.2 percent to 262.02. (Bloomberg)

## Commodities

Brent for September settlement gained 7 cents to \$116.81 a barrel on the London-based ICE Futures Europe exchange. The European benchmark contract was at a \$21.92 premium to New York futures, down from a record \$22.63 on July 14, based on closing prices. (Bloomberg)

## **Latest Financial News**

### Macroeconomics

IMF sees Romania's CPI above 5.0% in 2011, at 3.5% in 2012.

The International Monetary Fund said on Monday it sees Romania's inflation this year at above 5.0%, exceeding the central bank's target. The fund expects inflation to decline to about 3.5% in 2012. Inflation has started to slow down and the IMF expects that this decrease will continue in the next months on the back of good harvest, the head of an International Monetary Fund mission to Romania, Jeffrey Franks, told a news conference held in Bucharest, wrapping up the second review of the country's stand by arrangement with the fund. (SeeNews)

Romania sees Q2 GDP growth at 0.3%-0.4% Q/Q, '11 CPI at 4.8% - media.

Romania's government estimates a 0.3%-0.4% quarterly economic growth in the second quarter of this year and an inflation rate of 4.8% in 2011, below the central bank's forecast of 5.1%, Bucharest-based news agency Mediafax reported. These figures mean the country's gross domestic product (GDP) increased by almost 1.5% in the second quarter of 2011, compared to the same period of 2010, Mediafax quoted sources close to the matter as saying. Romania's statistics bureau will release on August 16 data about Romania's economic performance in the second quarter of the year. (seeNews)

#### Forex

Franc climbs to Euro, Dollar, Pound records amid U.S. downgrade concern.

The Swiss franc strengthened to records against the dollar, pound and euro as concern that U.S. government debt will be downgraded stoked demand for the haven currency. Switzerland's currency strengthened against all of its 16 major peers tracked by Bloomberg before the scheduled vote on the U.S. debt-ceiling limit in Congress yesterday. Standard and Poor's said in July that it may cut the U.S. debt rating if there isn't a "credible" plan to reduce the deficit. (Bloomberg)

### Money Market

Romanian C-bank FX reserves fall to 32.68 bn. Euro at end-July.

The foreign exchange reserves held by Romania's central bank, excluding gold, totaled 32.680 billion euro (\$47 billion) at the end of July, down from 34.402 billion euro a month earlier, the bank said on Monday. Foreign exchange inflows totaled 1.372 billion euro in July, representing changes in the finance ministry's accounts, changes in the foreign exchange reserve requirements of the credit institutions, and income from the management of foreign exchange reserves, the central bank said in a statement. Outflows to foreign debt servicing and other payments totaled 3.094 billion euro in July. The figure includes interest and principal payments on foreign currency public debt, changes in the foreign exchange reserve requirements of the credit institutions, outflows from the European Commission's account, the bank said. In July, the central bank's gold reserves remained unchanged from a month earlier at 103.7 tonnes. (SeeNews)

Romania may need to raise rates later in year, IMF's Frank says.

Romania's central bank may have to raise interest rates this year to counter possible energy-price increases, said Jeffrey Franks, the International Monetary Fund's mission chief for the country. The central bank should keep a bias toward tightening monetary policy even as inflation is expected to slow after the effect of last year's tax increase wanes. Franks said vesterday in an interview in Bucharest. It also should refrain from reducing the amount of foreign currency banks are required to hold because it "would be unwise at the moment," he said. "The early indications that we get from inflation for July seem to be quite good, so pressure has eased a bit," Franks said. "We would still advise the central bank to keep a tightening bias, to be prepared to go up rather than down, but the key is to see what happens in July and August." (Bloomberg)

## Equities

#### **Domestic**

Romania's SIF 2 Moldova H1 net profit falls 40%.

The first-half net profit of Romanian investment fund SIF 2 Moldova (SIF2 RO) fell to 34 million lei (\$11.6 million/8.04 million euro) from 57 million lei a year earlier, the fund said on Monday. (SeeNews)

IMF: Romania to put 15 companies under private management.

However, a definitive number is yet to be established, Franks told a news conference in Bucharest yesterday. "It is the IMF's recommendation that the largest state-owned companies which are not up for privatization should be placed under private management," he said. In an interview for MEDIAFAX later Monday, Franks said the list of the 15 companies will include nuclear company Nuclearelectrica, hydropower generator Hidroelectrica, as well as railway companies CFR Marfa, CFR Calatori and CFR Infrastructura. (Mediafax)

#### **Foreign**

HSBC's 30,000 bring announced 2011 EU bank job cuts over 65,000.

HSBC's 30,000 announced job cuts brings planned European bank headcount reduction to 230,000 since 2007, with Lloyds' 15,000 the largest single cull. Forecast 2011 revenue for the top 25 banks is 51 billion Euros, almost identical to 2007. Forecast net income of 90 billion is some 25% below 2007, highlighting pressure for further cuts. (Bloomberg)

Barclays Plc. may report first-half net income of 1.3 billion pounds.

Barclays Plc (BARC LN), the U.K.'s second-largest lender may report first-half net income of 1.3 billion pounds (\$2.1 billion), according to the average of 11 estimates compiled by Bloomberg. The stock fell 2.7 percent to 217 pence. (Bloomberg)

#### Commodities

China increases primary aluminum production to record in June.

Primary aluminum production in China reached a record 1.56 million metric tons in June, a 9.8% you increase, and the fifth consecutive month of gains. Newly added smelting capacity has contributed to the increase as state owned enterprises strive to hit output targets and private companies respond to rising demand. (Bloomberg)



#### **LEGEND**

"Min / Max 52W" = Minimum / Maximum value recorded in the past "Ytd" (Year to date) = quotation in the first trading day of the year;

"Last close / price" = the closing price for the last trading session "Ytd%" (Year to date %) = cumulative % increase/decrease since the before the issue date of this report

end of the previous year;

**MCap**" = Market capitalization;

"1d%" = % increase/decrease between Last close and the closing

"52W%" = cumulative % increase/decrease during the past 52 price of the day before the Last close date weeks:

"BuSE" = Budapest Stock Exchange

**Ytd Avg.**" = average value since the beginning of the current year



- This report is issued for information purposes only and should not be interpreted as a suggestion, an invitation or an offer to enter into any transaction. Also it is not and should not be considered a recommendation for investment in financial instruments according to C.N.V.M. Regulations no. 15/2006 and 32/2006.
- This report is not intended to influence in any way or to be considered a substitute to research and advice centered on the specific investment objectives and constraints of the recipient (including tax concerns) therefore investors should obtain individual financial advice.
- The issuer of this report does not claim that the information presented herein is perfectly accurate or complete. However it is based on sources available to the public and widely believed to be reliable. Also the opinions and estimates presented herein reflect a professional subjective judgment at the original date of publication and are therefore subject to change thereafter without notice. Furthermore there can be no guarantees that any market developments will unfold as forecasted.
- OTP Bank Romania SA may have issued reports that are different or inconsistent with the information expressed within this report and is under no obligation to update or keep current the information contained herein.
- This document is intended only for the direct and sole use of the selected customers of OTP Bank Romania SA. Any form of reproduction or redistribution to any other person that the intended recipients, including publication in whole or in part for any purpose, must not be made without the express agreement of OTP Bank Romania SA.
- Please note that the Internet is not a secure environment and OTP Bank Romania SA does not accept any liability for any loss caused by the result of using this report in a form altered or delayed by the willful or accidental interception, corruption or virus infection.

### OTP BANK SALES & TRADING -Treasury & Capital Markets Directorates

Silviu Enache, Capital Markets Director / Silviu.enache@otpbank.ro / +40 21 307.58.27 Mihaela Alexandru, Chief of Sales / mihaela.alexandru@otpbank.ro / +40 21 307.58.09 Alina Onica, Chief of Foreign Exchange / alina.onica@otpbank.ro / +40 21 307.58.09 Tania Fantana, FX Dealer / tania.fantana@otpbank.ro / +40 21 307.58.09 Irina Ananiesei, Junior Dealer / irina.ananiesei@otpbank.ro / +40 21 307.58.09 Alexandru Ilisie, Equities Trader, alexandru.ilisie@otpbank.ro / +40 21 307.58.27

Alexandru Teodor Tibuleac, Equities Trader alexandru.tibuleac@otpbank.ro / +40 21 307.58.27







