



Friday, 20 January 2012, 9:05 AM (CET+1)

Executive Summary

Macroeconomics

China manufacturing contraction boosts case for easing.

Forex

The euro traded at \$1.2968 at 5:00 p.m. in New York. The EUR/RON closed 4.3440/4.3460.

Money Market

RON O/N trading range was at 1.72% - 2.22%.

Equities

Domestic

The BSE closed green, BET-C advanced 1.00% on higher volumes, while BET increased 0.63%, BET-FI gained 0.71%.

RASDAQ-C closed green (+0.56%) on lower volumes, while Tier I was flat, Tier II lost 0.30%.

Foreign

U.S. stocks rise on earnings optimism as jobless claims plunge. European stocks rise as Spain, France sell bonds.

Commodities

Oil, wheat and corn up. Most other major commodities down.

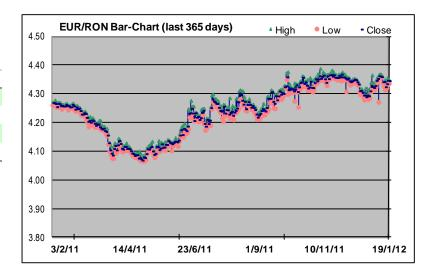
Market Data (as of 20 January 2012)

(market info sources: Bloomberg Professional Service, www.bvb.ro, www.bse.hu)

• Forex (as of 20-Jan-12)

| FX Rates* | Prv. Day | Min 52W | Max 52W | Ytd | -52W |
|------------|----------|---------|---------|--------|--------|
| EUR/RON | 4.3459 | 4.0782 | 4.3595 | 4.3271 | 4.2680 |
| USD/RON | 3.3613 | 2.7352 | 3.4435 | 3.3367 | 3.1696 |
| CHF/RON | 3.5977 | 3.1021 | 4.0619 | 3.5540 | 3.2833 |
| 100HUF/RON | 1.4273 | 1.3390 | 1.6076 | 1.3745 | 1.5475 |

^{*} since Bloomberg is the data source NBR rates will likely differ

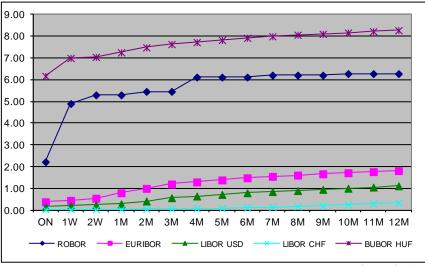


Money Markets (valid for 20 January 2012)

| Rate | ON | 1W | 2W | 1M | 2M | 3M | 4M | 5M | 6M | 7M | 8M | 9M | 10M | 11M | 12M |
|------------------|------|------|------|------|------|------|------|------|------|------|------|------|------|------|------|
| ROBOR* | 2.22 | 4.90 | - | 5.30 | - | 5.46 | - | - | 6.12 | - | - | 6.21 | - | - | 6.28 |
| EURIBOR** | 0.37 | 0.44 | 0.54 | 0.79 | 0.99 | 1.20 | 1.29 | 1.38 | 1.48 | 1.55 | 1.60 | 1.66 | 1.71 | 1.76 | 1.81 |
| LIBOR USD | 0.15 | 0.20 | 0.23 | 0.28 | 0.41 | 0.56 | 0.64 | 0.71 | 0.79 | 0.84 | 0.89 | 0.95 | 1.00 | 1.05 | 1.11 |
| LIBOR CHF | 0.03 | 0.03 | 0.03 | 0.04 | 0.05 | 0.06 | 0.08 | 0.09 | 0.11 | 0.13 | 0.16 | 0.20 | 0.24 | 0.29 | 0.33 |
| BUBOR HUF | 6.17 | 7.00 | 7.05 | 7.26 | 7.49 | 7.64 | 7.73 | 7.83 | 7.93 | 8.00 | 8.07 | 8.11 | 8.17 | 8.23 | 8.28 |

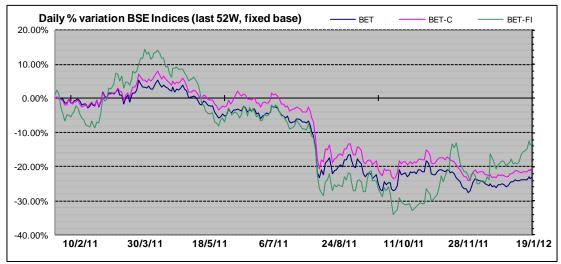
in the chart below, values for maturities where there is no quote are proxyed by the maximum of the previous and the next maturity

^{**} EONIA for ON



(source for the graph: the last table on the page above)

Equities



(source for the graph: Bloomberg data on BSE indices)

Domestic

| Indices (RON) | Last close | 1d% | Ytd% | 52W% |
|---------------|------------|-------|-------|--------|
| BET | 4,435.35 | 0.63 | 2.27 | -24.29 |
| BET-C | 2,675.45 | 1.00 | 2.06 | -21.83 |
| BET-FI | 20,719.79 | 0.71 | 7.13 | -13.36 |
| ROTX | 8,335.80 | 2.64 | 3.70 | -30.77 |
| Rasdaq-C | 1,589.37 | 0.56 | 0.59 | -10.92 |
| RAQ-I | 933.66 | 0.00 | 2.73 | -40.88 |
| RAQ-II | 1,911.68 | -0.30 | -4.03 | -38.93 |

Foreign

| Indices | Last close | 1d% | Ytd% | 52W% |
|-----------------|------------|------|------|--------|
| DJIA (USD) | 12,623.98 | 0.36 | 3.33 | 6.75 |
| S&P 500 (USD) | 1,314.50 | 0.49 | 4.52 | 2.54 |
| DAX (EUR) | 6,416.26 | 0.97 | 8.78 | -9.41 |
| FTSE 100 (GBP) | 5741.15 | 0.68 | 3.03 | -3.94 |
| STOXX 600 (EUR) | 256.57 | 1.22 | 4.92 | -9.25 |
| BUX (HUF) | 18,500.01 | 1.93 | 8.99 | -19.20 |

| Top 5 most | Volume -RON | Volume - | Trades | Last | 1d% |
|------------|-------------|------------|--------|---------|-------|
| traded | | shares | | price | |
| FP | 12,264,360 | 27,998,000 | 332 | 0.4370 | 0.18 |
| TLV | 2,625,806 | 2,883,000 | 138 | 0.9060 | -0.98 |
| EBS | 2,547,873 | 41,284 | 522 | 63.5500 | 9.57 |
| SIF2 | 2,265,105 | 1,739,500 | 234 | 1.3100 | 1.08 |
| SNP | 2,217,283 | 7,385,500 | 123 | 0.3030 | 2.16 |

| Trading | BVB | Rasdaq | BUSE | NYSE listed | Nasdaq | LSE | STOXX 600 * | | | | |
|---------------------|---------|------------|--------------------------------------------------------------------|-------------|-----------|----------|-------------|--|--|--|--|
| Volumes | | | | | | | | | | | |
| Previous Day | 8.10 | 0.05 | 97.47 | 16,280.08 | 11,416.43 | 6,581.31 | 256.57 | | | | |
| Ytd Avg. | 4.62 | 0.08 | 53.11 | 15,859.48 | 9,625.23 | 4,591.99 | 249.84 | | | | |
| (EUR mn) | | | | | | | | | | | |
| МСар | 17.12 | 2.37 | 16.12 | 3,701.46 | 13,561.55 | 2,609.46 | 6,413.15 | | | | |
| (EUR bn)** | | | | | | | | | | | |
| * 600 stocks from | n 15 Fl | Lcountries | 600 stocks from 15 ELL countries + Switzerland, Norway and Iceland | | | | | | | | |

^{**} For BUSE, NYSE, NSADAQ and LSE only stock listed primarily on that specific market

| Best 5 | Volume -RON | Volume - | Trades I | Trades Last price | |
|------------|-------------|----------|----------|-------------------|-------|
| performers | | shares | | | |
| PREH | 145 | 100 | 1 | 1.4490 | 11.46 |
| EBS | 2,547,873 | 41,284 | 522 | 63.5500 | 9.57 |
| MECF | 110 | 1,000 | 1 | 0.1099 | 9.24 |
| OLT | 153,521 | 125,500 | 89 | 1.2290 | 5.86 |
| NEP | 14 | 1 | 42 | 0.0646 | 5.15 |

| Worst 5 | Volume -RON | Volume - | Trades Last price | | 1d% |
|------------|-------------|-----------|-------------------|--------|-------|
| performers | | shares | | | |
| EFO | 9,971 | 137,500 | 11 | 0.0730 | -4.95 |
| ARTE | 201 | 100 | 1 | 2.0100 | -4.29 |
| CMF | 2,000 | 1,000 | 1 | 2.0000 | -3.38 |
| TBM | 182,102 | 4,022,000 | 36 | 0.0460 | -1.92 |
| SRT | 700 | 50,500 | 16 | 0.0138 | -1.43 |







Commodities

| Item (market) | unit | last close | 1d% | Ytd% | 52W% |
|-------------------|------------|------------|-------|-------|--------|
| Oil (Brent crude) | USD/barrel | 111.55 | 0.80 | 4.38 | 13.31 |
| Gold (COMEX) | USD/ounce | 1654.5 | -0.33 | 5.60 | 19.71 |
| Platinum (NYMEX) | USD/ounce | 1522.13 | -0.11 | 8.65 | -17.03 |
| Silver (COMEX) | USD/ounce | 30.509 | -0.11 | 9.29 | 5.55 |
| Wheat (CBOT) | USD/bushel | 6.0575 | 2.28 | -7.20 | -31.90 |
| Corn (CBOT) | USD/bushel | 6.06 | 2.11 | -6.26 | 5.12 |

OTP AM – Open-End Funds (as of 18-Jan-12)

| Open-end fund | ссу | last NAV/U | 1d% | Ytd% | 52W% |
|-----------------|-----|------------|-------|------|--------|
| OTP AvantisRO | RON | 5.8500 | -0.17 | 4.09 | -16.43 |
| OTP Obligatiuni | RON | 11.5000 | 0.00 | 0.35 | 11.87 |
| OTP ComodisRO | RON | 14.0121 | 0.02 | 0.34 | 6.46 |
| OTP Euro Bond | EUR | 10.5296 | 0.01 | 0.23 | 4.57 |

Market Highlights (as of 19 January 2012)

Forex

The euro rose 0.8 percent to \$1.2968 at 5 p.m. in New York after climbing earlier to \$1.2971, the strongest level since Jan. 4. The 17-nation currency appreciated 1.2 percent to 99.99 yen and touched 100.06 yen, the strongest since Jan. 4. The dollar rose 0.4 percent to 77.11 yen. (Bloomberg)

EUR/RON opened at 4.3445/4.3465 and closed the day at 4.3440/4.3460. (ContiCap)

Money Market

RON O/N trading range was 1.72%- 2.22%. The curve moved 1m -2bp, 2m -4bp, 3m +2bp, 6m +3.5bp, 9m +3bp and 12m +2bp.

Equities

Domestic

The BSE closed green (BET-C, which does not include the SIFs advanced 1.00%) on higher volumes and still above this year's average volume. While BET blue chips index increased 0.63%, BET-FI gained 0.71%.

RASDAQ-C closed green (+0.56%), while Tier I was flat, Tier II dropped 0.30%. The trading volume was lower and still below 2012's average volume.

Foreign

The S&P 500 added 0.5 percent to 1,314.50 at 4 p.m. New York time. The Dow Jones Industrial Average gained 45.03 points, or 0.4 percent, to 12,623.98. The Nasdaq-100 Index rose 0.7 percent to 2,441.70, the highest level since 2001. The Stoxx 600 gained 1.2 percent to 256.57 at the close of trading, the highest since Aug. 2. The gauge has advanced 4.9 percent in 2012, the best start to a year since 1989, as reports around the world added to optimism that the economy is strengthening. (Bloomberg)

Commodities

Brent oil for March settlement advanced 84 cents, or 0.8 percent, to \$111.50 a barrel on the London-based ICE Futures Europe exchange. The European benchmark contract's premium to West Texas Intermediate futures was at \$9.58, compared with \$9.90 a day before and a record \$27.88 on Oct. 14. (Bloomberg)

Latest Financial News

Macroeconomics

China manufacturing contraction boosts case for easing.

A Chinese purchasing managers' index signaled manufacturing may contract for a third month as a slowing economy boosts the case for the government to further loosen credit controls. The preliminary January reading of 48.8 for the gauge, released by HSBC Holdings Plc and Markit Economics today, compares with a final 48.7 number for December. The dividing line between contraction and expansion is 50. International Monetary Fund Managing Director Christine Lagarde joined global officials today in warning that the world economy is decelerating and faces "significant and urgent challenges." China has allowed its five biggest banks to boost first-quarter lending and may relax capital requirements, people with knowledge of the matter said. "We expect more policy easing to stabilize growth and the next reserve ratio cut is likely to be delivered in the coming weeks," said Qu Hongbin and Sun Junwei, Hong Kong-based economists for HSBC. "Demand is likely to remain relatively subdued for the coming months," which may weigh on output and employment growth, they said. The data imply growth in industrial output of about 11 percent to 12 percent in the coming months and economic growth of about 8 percent in the first quarter, the analysts estimate. (Bloomberg)

Forex

Buy Euro against Swiss Franc on Central Bank's 1.20 ceiling, Lloyds says.

Investors should buy the euro against the Swiss franc in a bet the Swiss National Bank will maintain its ceiling of 1.20 against the 17-nation currency, according to Lloyds Capital Markets. The SNB on Sept. 6 imposed the ceiling versus the euro and resumed purchases of foreign currencies to protect exports and ward off the risk of recession. The rate has been trending down since early December, when it touched 1.2444 francs, and Lloyds said signs of economic weakness and a lack of inflation will help the SNB maintain the ceiling. "That the SNB have unlimited supply of francs makes their commitment credible as long as they don't feel it is having negative economic effects," Adrian Schmidt and Jennifer Hau, currency strategists at Lloyds in London, wrote in a note to investors. "Swiss inflation is negative, so there should be little concern of inflationary impact." The Lloyds analysts recommended buying three-month forward contacts on the euro against the franc at 1.2068, with a target of gaining to 1.2325. They suggested a stop-loss order at 1.990 to protect investors if the market moves against the trade. (Bloomberg)

Money Market

Romania sells 436 mln Lei (100 mln Euro) in 5-year T-notes, yields down.

Romania on Thursday sold 436 million lei (\$129.4 million/100 million euro) in five-year Treasury notes, above its offer of 300 million lei, the central bank said. The average yield was 7.0%, down from 7.35% at the last auction when bids were accepted held on August 4, the central bank, which sells government securities on behalf of the finance ministry, said in a statement. Bids were placed for 1.41 billion lei worth of government debt in Thursday's auction. The average accepted price was equal to 96.3946% of par. (SeeNews)

Equities

Domestic

Erste jumps to 2-month high after Treichl comment.

Erste Group Bank AG increased to its highest in more than two months in Czech trading after Chief Executive Officer Andreas Treichl said the Vienna-based bank will reach a new capital ratio requirement of 9 percent by June. The shares jumped 5.7 percent to 367.9 koruna at the end of trading in Prague, its highest close since Nov. 14, leading a 1.7 percent rally for the PX company gauge. In Vienna, Erste's home market, the stock surged 7.3 percent to 14.65 Euros. In Bucharest, Erste rose 9.56% to 63.55 RON/share. A possible rating downgrade of Erste by Standard & Poor's after Austria lost its AAA status last week will have "little effect" on the company. Treichl told reporters Wednesday in Prague. Central and eastern Europe is well-placed to weather the euro area's debt crisis and grow in years ahead, Treichl said, adding he sees growth opportunities for Erste across the region. (Bloomberg)

Alro may suspend production on power supply shortage.

Romanian aluminum smelter Alro said on Thursday it is considering operational restructuring and suspension of production due to reduced energy supplies from local drought-affected hydro power company Hidroelectrica. "The company is analysing different options, including operational restructuring and a temporary halt of less efficient production capacities, if it is unable to provide the electricity its needs at economically viable prices," Alro said in a statement. In late September, state-owned Hidroelectrica, citing the force majeure clauses on its supply contract, said it would cut energy deliveries by up to 30% because of the drought. Hidroelectrica currently supplies 50% of the electricity consumed by Alro. The company said it has bought significant amounts of electricity on the spot market at high prices. (SeeNews)

Foreign

EBay Inc. sales and profit topped analysts' estimates.

EBay Inc. (EBAY) jumped 3.9 percent to \$31.51. The largest Internet marketplace reported sales and profit that topped analysts' estimates, buoyed by a campaign to promote its expanded retail offerings and broader use of the PayPal online- payments service. (Bloomberg)

Technology sector results.

Some of the largest technology companies reported results after the market closed vesterday. Intel Corp. (INTC), the biggest chipmaker. predicted revenue that may top estimates. International Business Machines Corp., the largest computer-services provider, and Microsoft Corp. (MSFT), the biggest software maker, reported earnings that beat forecasts. Google Inc. (GOOG), owner of the most popular Internet search engine, reported revenue that fell short of analysts' projections. Intel rose 0.4 percent to \$25.73, while IBM (IBM) added 2.5 percent to \$185.01, and Microsoft jumped 1.8 percent to \$28.62 at 5:09 p.m. New York time. Google tumbled 8.5 percent to \$585.26 after the close of regular trading. (Bloomberg)

Commodities

Copper bears retreating as prices rebound the most since 2009.

Copper traders are the least bearish in a month after the commodity had its best start to a year since 2009 and stockpiles tracked by the world's biggest metals exchange were poised to slump to the lowest in 3 1/2 years. Fourteen of 30 analysts surveyed by Bloomberg expect the metal to decline next week, the lowest proportion since Dec. 23. Three were neutral. Prices reached a four-month high of \$8,428.50 a metric ton today, taking this year's advance to 10 percent. Inventories (LSCA) tracked by the London Metal Exchange are already the smallest since December 2010 and existing orders to withdraw metal may reduce that to the lowest since July 2009. (Bloomberg)



LEGEND

"Min / Max 52W" = Minimum / Maximum value recorded in the past "Ytd" (Year to date) = quotation in the first trading day of the year; 52 weeks

before the issue date of this report

" MCap" = Market capitalization;

"52W%" = cumulative % increase/decrease during the past 52 price of the day before the Last close date weeks:

" Ytd Avg." = average value since the beginning of the current year

"Last close / price" = the closing price for the last trading session "Ytd%" (Year to date %) = cumulative % increase/decrease since the end of the previous year;

"1d%" = % increase/decrease between Last close and the closing

"BuSE" = Budapest Stock Exchange







- This report is issued for information purposes only and should not be interpreted as a suggestion, an invitation or an offer to enter into any transaction. Also it is not and should not be considered a recommendation for investment in financial instruments according to C.N.V.M. Regulations no. 15/2006 and 32/2006.
- This report is not intended to influence in any way or to be considered a substitute to research and advice centered on the specific investment objectives and constraints of the recipient (including tax concerns) therefore investors should obtain individual financial advice.
- The issuer of this report does not claim that the information presented herein is perfectly accurate or complete. However it is based on sources available to the public and widely believed to be reliable. Also the opinions and estimates presented herein reflect a professional subjective judgment at the original date of publication and are therefore subject to change thereafter without notice. Furthermore there can be no guarantees that any market developments will unfold as forecasted.
- OTP Bank Romania SA may have issued reports that are different or inconsistent with the information expressed within this report and is under no obligation to update or keep current the information contained herein.
- This document is intended only for the direct and sole use of the selected customers of OTP Bank Romania SA. Any form of reproduction or redistribution to any other person that the intended recipients, including publication in whole or in part for any purpose, must not be made without the express agreement of OTP Bank Romania SA.
- Please note that the Internet is not a secure environment and OTP Bank Romania SA does not accept any liability for any loss caused by the result of using this report in a form altered or delayed by the willful or accidental interception, corruption or virus infection.

OTP BANK SALES & TRADING -Treasury & Capital Markets Directorates

Mihaela Alexandru, Treasury Deputy Director / mihaela.alexandru@otpbank.ro / +40 21 307.58.09; Alina Onica, Chief of Foreign Exchange / alina.onica@otpbank.ro / +40 21 307.58.09; Virginia Baldovin, Chief of MM and Fixed Income / virginia.baldovin@otpbank.ro / +40 21 307.58.09; Alina Vrabioiu, Senior Sales Dealer / alina.vrabioiu@otpbank.ro / +40 21 307.58.09; Tania Fantana, Sales Dealer / tania.fantana@otpbank.ro / +40 21 307.58.09; Irina Ananiesei, Sales Dealer / irina.ananiesei@otpbank.ro / +40 21 307.58.09; Silviu Enache, Capital Markets Director / Silviu.enache@otpbank.ro / +40 21 307.58.27; Alexandru Ilisie, Equities Trader, alexandru.ilisie@otpbank.ro / +40 21 307.58.27; Alexandru Teodor Tibuleac, Equities Trader alexandru.tibuleac@otpbank.ro / +40 21 307.58.27.