Headquarter Treasury Sales

Head of Sales

Marius George Ionescu

+40755 000 437 marius.ionescu@otpbank.ro

Alina Elena Vrabioiu

+4021 307 58 17 alina.vrabioiu@otpbank.ro

Tania Fantana

+4021 307 58 17 tania.fantana@otpbank.ro

Alexandru Tibuleac

+4021 307 58 17 alexandru.tibuleac@otpbank.ro

Regional Treasury Sales

Cezar Trandafirescu - Iasi

+40755 000 246 cezar.trandafirescu@otpbank.ro

Szilamer Kozma – Cluj

+40755 000 400 szilamer.kozma@otpbank.ro

Valentin Cioraneanu - Brasov

+40755 000 464 valentin.cioraneanu@otpbank.ro

Radu Oprea – Bucharest

+40755 000 474 radu.oprea@otpbank.ro

Weekly Report Romania

10 January 2013





Stronger than expected easing measures

Macroeconomics: Industrial sales up 2.5% YoY (Nov) and retail sales higher by +1.8% YoY (Nov); residential building permits back to life in urban areas (+28% YoY, Nov) (Page 3 – 5)

Retail trade climbed 1.8% YoY in November driven exclusively by the non-food component (+5.1% YoY) while fuels and food sales fell by 0.6% YoY each. This is encouraging considering that non –food items are expected to have a higher income elasticity of demand than foods. Overall, in Q4 retail sales were improved compared to Q3, which sends an optimistic sign in terms of consumption pickup. Industrial turnover and new orders rose by 2.5% YoY and 2.2% YoY respectivley in November. So far in Q2 and Q3 domestic sales have been in the negative territory and the external demand was the upward driver. External trade was strong in November. Exports continued to advance significantly (+7.7% YoY). Imports came back as well (+6.1% YoY) compared to the previous month (+0.7% YoY) and this is in line with the signal sent by retail sales which points to increased consumption. Residential building licences took a 10% YoY leap in November. Also encouraging is the fact that the urban permits share in total permits has been rising progressively this year reaching 40% in November.

FX markets: the leu reacts to Central Bank's surprise (Page 6)

The effects of continued easing of monetary policy kicked in sooner than expected as the Central Bank operated a surprise cut in RON required reserves ratio, by 3 pp (and FX one was cut by 2pp). However, the governor has previously stated that a cut of RON reserves was on the cards in 2014. At the press release, the governor commented that the CB had more ammunition to continue with the monetary policy easing and pointed at reserves again. From his comments we read that NBR would allow more volatility but so far it has acted in gradual steps. Considering Fed starting tapering, the expected widening of the current account deficit and the new perception of the market players that NBR will continue to cut reserves this year, we do not see the leu recovering the loss in the short term.

Government securities: The surprise move of the CB pushed the yield curve lower by 15-50 bps (Page 7 - 8)

The yield curve shifted down between 15-50 bps this week after NBR operated a surprise cut in the reserves required ratio, for both RON and FX. The very low inflation rate seen for 2014 and the anchored inflation expectations prompted NBR to go on with easing measures. Aside from the monetary policy easing operated by NBR, the posibility that the ECB goes into the negative territory with deposit rate in H1 2014 may be another offseting factor to Fed's announced tapering. At the moment, we are still looking for higher bonds yields by the end of H1 2014 compared to current levels.

MM: NBR cut the base rate as expected to 3.75% and lowered the required reserves for RON and FX (Page 9 - 10)

The Central Bank cut the base rate by 25 bps to 3.75% in a widely expected move. NBR slashed the required reserves ratio for FX liabilities by 2 pp to 18% which is estimated to free up EUR 500 mn. The decrease of RON required reserves by 3 pp to 12% was less of a surprise as the governor suggested before that such a move was on the cards. This is estimated to release RON 4 bn. Isarescu also pointed out that the CB had tools left for easing, especially given the size of required reserves ratio compared to Romania's peers and that NBR sees that annual inflation around 1% YoY in H1 2014. Considering this, we expect more relaxation in the form of aditional base rate cut to 3.5% and do not exclude another cut in RON reserves ratio later this year. The current level of money market rates corresponds to an excess liquidity of RON 6-8 bn as estimated by NBR.

Chief Economist

Gergely Tardos +36 1 374 7273 tardosq@otpbank.hu

FX/FI Strategist

Levente Pápa +36 1 354 7490 papal@otpbank.hu

Macro Analysts

Gábor Dunai +36 1 374 7272 dunaig@otpbank.hu

Győző Eppich +36 1 374 7274 eppichgyo@otpbank.hu

Szilárd Kondora +36 1 374 7275 kondorasz@otpbank.hu

Bálint Szaniszló +36 1 374 7271 szaniszlob@otpbank.hu

Mihaela Neagu +4021 307 58 64 mihaela.neagu@otpbank.ro

Rodion Lomivorotov +7 495 783-5400 (2761) r.lomivorotov@otpbank.ru

Sector Analyst

Orsolya Rátkai +36 1 374 7270 ratkaio@otpbank.hu

Piroska Szabó +36 1 374 7276 szabopb@otpbank.hu

Technical Analyst

András Salamon +36 1 374 7225 salamona@otpbank.hu



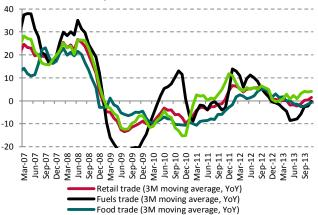
Macroeconomics: Industrial sales up 2.5% YoY (Nov) and retail sales higher by +1.8% YoY (Nov); residential building permits back to life in urban areas (+28% YoY, Nov)

| | PERIOD | INDICATOR | FACT | CONSENSUS | PRIOR |
|--------|--------|---|------|-----------|-------|
| 07 Jan | Nov | Bulding permits (y-o-y, %) | 10,0 | | -1,9 |
| 07 Jan | Nov | Producer Price Index (y-o-y, %) | -0,3 | | -0,7 |
| 08 Jan | Nov | Retail trade turnover index (y-o-y, %) | 1,8 | | 2,0 |
| 08 Jan | Nov | ILO unemployment (seasonally adjusted, %) | 7,3 | | 7,30 |
| 08 Jan | Jan | Base rate decision (%) | 3,75 | 3,75 | 4,0 |
| 09 Jan | Nov | Exports (y-o-y, %) | 7,7 | | 12,0 |
| 09 Jan | Nov | Imports (y-o-y,%) | 6,1 | | 0,7 |
| 09 Jan | Nov | Industrial trade turnover index (y-o-y, %) | 2,5 | | 3,5 |
| 09 Jan | Nov | Index value of new orders in manufacturing (y-o-y, %) | 2,2 | | 10,4 |
| 13 Jan | Dec | Consumer price index (y-o-y,%) | | 1,5 | 1,8 |
| 13 Jan | Nov | Net wage growth rate (y-o-y, %) | | | 4,1 |
| 13 Jan | Nov | Industrial Production Index (y-o-y, %) | | | 10,7 |
| 13 Jan | Nov | Construction works index (y-o-y, %) | | | 7,63 |
| 17 Jan | Nov | CA balance (EUR mn, YTD) | | | -955 |

Retail trade climbed 1.8% YoY in November driven exclusively by the non-food component (+5.1% YoY) while fuels and food sales fell by 0.6% YoY each. This is encouraging considering that non –food items are expected to have a higher income elasticity of demand than foods. Overall, in Q4 retail sales were improved compared to the previous quarter which sends an optimistic sign in terms of consumption pickup.

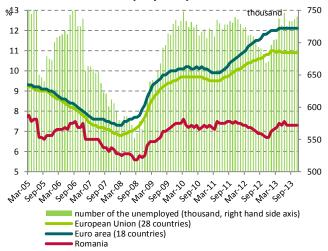
The unemployment rate remained unchanged at 7.3% in November and it has stagnated since July. The same phenomenon is true at EU level and eurozone, where the rate has been stagnating since May. We are likely at an inflexion point but the slow progress of the economy has prevented businesses from expanding and investments were hard to come last year. The number of unemployed expanded by 11% YoY to 740 thousands (seasonally adjusted).

Retail trade got stronger in Q4; In November only, sales advanced by 1.8% YoY



Source: NIS, OTP Research

The unemployment rate unchanged since July (7.3%); The number of unemployed up 11% YoY in Nov

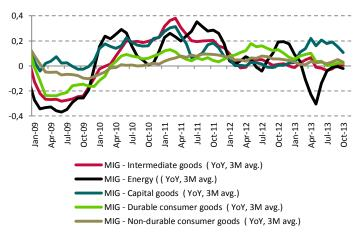


Source: Eurostat, OTP Research



Industrial turnover and new orders rose by 2.5% YoY and 2.2% YoY respectively in November. This was a milder pace compared to October, especially in the case of new orders (+10% YoY in October). So far in Q2 and Q3 domestic sales have been in the negative territory and the external demand was the upward driver (+16% YoY in Q2 2013 and +19% YoY in Q3 2013) as opposed to domestic sales (-4% YoY in Q2 2013 and -3% YoY in Q3 2013). As the export figures for November show, external demand will likely continue to play the most important role in 2014 as well. By far, the best sales evolution goes to capital goods category group (+15% YoY during first 11M) and worst goes to energy goods (-8% YoY in the first 11M).

Capital goods sales were top performers in 2013



Source: NIS, OTP Research

External trade was strong in November. Exports continued to advance significantly (+7.7% YoY). The main driver were the intra EU exports (+9.7% YoY) which make up to 70% of total exports. Machines and transport equipment are the largest export category (42%). Imports came back as well (+6.1% YoY) compared to the previous month (+0.7% YoY) and this is in line with the signal sent by retail sales which point to increased consumption.

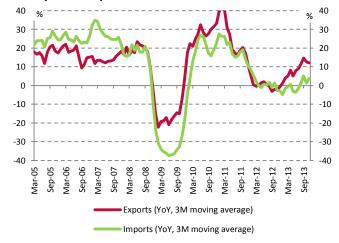
Residential building licences took a 10% YoY leap in November and for the first time since the crisis in 2009 we saw that the 6M moving average stepped into positive territory (+1.3% YoY). Also encouraging is the fact that the urban permits share in total permits has been rising this year progressively and it stood at 40% in November only, after posting a 28% yoy growth rate.

Industrial new orders and turnover slowed down their pace in November but still climbed 2% YoY



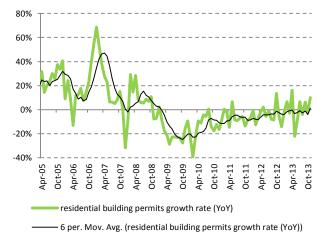
Source: NIS, OTP Research

External trade remains strong; imports came back (+6% YoY) after a weak month in October



Source: NIS, OTP Research

For the first time since 2009 the 6M MA YoY evolution of residential building permits was positive; the share of urban permits rose this year



Source: NIS, OTP Research



Medium-term macroeconomic forecast

| Main macroeconomic indicators | | | Fact | | | | Fore | cast |
|---|--------|--------|--------|--------|-------|-------|-------|-------|
| | 2007 | 2008 | 2009 | 2010 | 2011 | 2012 | 2013 | 2014 |
| Real GDP | 6,3% | 7,3% | -6,6% | -1,1% | 2,2% | 0,7% | 2,5% | 2,0% |
| Actual individual consumption of households | 3 | | | | | | | |
| Households consumption expenditure | 12,0% | 9,0% | -10,4% | -0,2% | 1,2% | 1,0% | 0,7% | 2,3% |
| Government consumption | 2,5% | 6,2% | 9,5% | -13,7% | -0,3% | 2,4% | -1,3% | 1,4% |
| Gross fixed capital formation | 30,3% | 15,6% | -28,1% | -1,8% | 7,3% | 4,9% | -4,0% | 4,5% |
| Exports | 7,8% | 8,3% | -6,4% | 13,2% | 10,3% | -3,0% | 5,4% | 5,9% |
| Imports | 27,3% | 7,9% | -20,5% | 11,1% | 10,0% | -0,9% | 1,4% | 6,9% |
| Consumer prices (avg.) | 4,8% | 7,8% | 5,6% | 6,1% | 5,8% | 3,3% | 4,1% | 2,4% |
| Budget Balance (GDP%, ESA 95) | -2,9% | -5,7% | -9,0% | -6,8% | -5,6% | -3,0% | -2,9% | -2,8% |
| Public debt (GDP %) | 12,8% | 13,4% | 23,6% | 30,5% | 34,7% | 37,9% | 38,5% | 39,1% |
| CA balance (% GDP) | -13,4% | -11,6% | -4,2% | -4,4% | -4,5% | -4,4% | -0,6% | -2,8% |
| CA balance (bn EUR) | -16,8 | -16,2 | -4,9 | -5,5 | -5,9 | -5,8 | -0,9 | -4,2 |
| Unemployment | 6,4% | 5,8% | 6,9% | 7,3% | 7,4% | 7,0% | 7,5% | 7,5% |
| Nominal wage growth | 21,8% | 26,1% | 4,8% | 3,1% | 4,1% | 4,6% | 5,0% | 4,9% |
| Real wage growth | 14,7% | 16,5% | -1,5% | -3,7% | -1,9% | 1,2% | 0,9% | 2,4% |
| Key interest rate (avg.) | 7,5% | 9,7% | 9,1% | 6,5% | 6,2% | 5,33% | 4,79% | 3,52% |
| Key interest rate (e.o.p.) | 7,5% | 10,3% | 8,0% | 6,3% | 6,0% | 5,25% | 4,00% | 3,50% |
| EUR/RON (avg.) | 3,34 | 3,68 | 4,24 | 4,21 | 4,24 | 4,46 | 4,42 | 4,46 |
| EUR/RON (e.o.p.) | 3,61 | 3,99 | 4,23 | 4,28 | 4,32 | 4,43 | 4,47 | 4,44 |

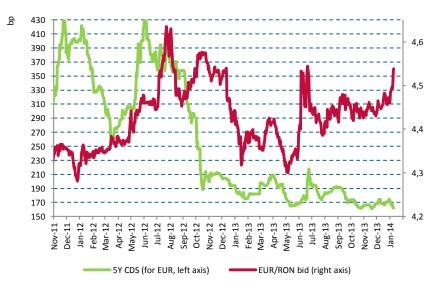
Source: Eurostat, NBR, OTP Research



FX markets: the leu reacts to Central Bank's surprise

The effects of continued easing of monetary policy kicked in sooner than expected as the Central Bank operated a surprise cut in RON required reserves ratio, by 3 pp (and FX ones were cut by 2pp). However the governor has previously stated that a cut of RON reserves was on the cards in 2014. At the press release, the governor commented that the Central Bank had more ammunition to continue with the monetary policy easing and pointed at reserves again which are rather high in a peer comparison. He also mentioned that a 1% depreciation of the leu was "normal" and more attention should be paid to a weakening higher than 5% included. This comment emphasized again that the NBR would allow more volatility but so far NBR has acted in gradual steps. A depreciation of the leu was expected (especially in H1 2014 as we mentioned in our previous weekly report in December) considering several factors: Fed starting tapering, the widening of the current account deficit, possible exit of some players from the bond market and also due to tensions surrounding elections. Given the new expectations of the market for further release of reserves this year and the above mentioned factors, we do not expect the leu to recover the loss in the short term.

The EUR/RON up close to 2% this year after Central Bank's surprise decision to lower RON reserves



Sources: Reuters, OTP Research

Last data: 9.01.2014

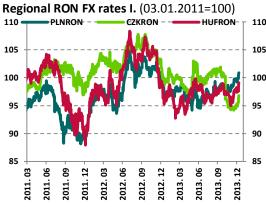
| | | F | -X BID | | |
|-----------|-------|---|----------------|-----|-----------|
| | Value | W | eekly chg. (%) | YTI | D chg. (% |
| EURRON | 4,54 | ⇑ | 1,14 | 1 | 1,68 |
| USDRON | 3,33 | ⇧ | 1,94 | 1 | 2,81 |
| CHFRON | 3,68 | ⇑ | 1,09 | 1 | 1,00 |
| RONJPY | 3,18 | ⇧ | 1,70 | 1 | 3,12 |
| RONPLN | 1,08 | ⇑ | 1,20 | 1 | 1,22 |
| 100HUFRON | 1,51 | ⇑ | 0,89 | 1 | 0,98 |
| RONCZK | 0,17 | ⇧ | 1,60 | 1 | 1,35 |
| RONRUB | 0,10 | ⇑ | 1,41 | 1 | 1,64 |
| RONRSD | 0,04 | ⇧ | 0,58 | 1 | 0,88 |
| RONBGN | 2,32 | ⇧ | 1,29 | 1 | 1,61 |
| | | | | | |

Source: Reuters

Major RON FX rates (03.01.2011=100)



Sources: Reuters, OTP Research



Sources: Reuters, OTP Research

Regional RON FX rates II. (03.01.2011=100)



Sources: Reuters, OTP Research



Government securities: The surprise move of the CB pushed the yield curve lower by 15-50 bps

The yield curve shifted down significantly this week (between 15-50 bps) after NBR operated a surprise cut in the reserves required ratio, for both RON and FX. The very low inflation rate seen for 2014 and the anchored inflation expectations prompted NBR to go on with easing measures. Aside from the monetary policy easing operated by NBR ,the posibility that the ECB goes in the negative territory with deposit rate in H1 2014 may be another offseting factor to Fed's announced tapering. However, at the moment, we are still looking for higher bonds yields by the endof H1 2014 compared to current levels.

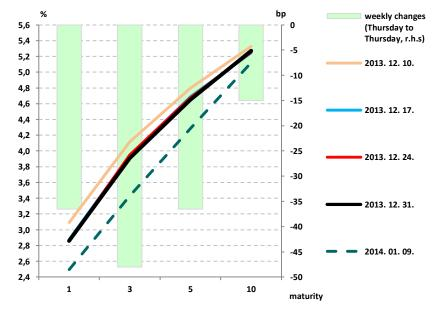
Demand for government securities was strong this week and bid to cover ratio stood at 3.7 in the case of 3Y bonds and 3.4 in the case of the 6M T-bills. The Treasury sold RON 1.8 bn at lower yields: 2% in the case of 6M T-bills, lower by 78 bps compared to early December. The 3Y bonds (2.6Y residual maturity) had an average accepted yield of 3.92%, lower by 5 bps compared to the end of December. The planned amount for this month is RON 3.8 bn and EUR 200 mn.

This week's auction results (RON denominated)

| | RO1414CTN019 | RO1316DBN053 |
|----------------------------|--------------|--------------|
| Offered amount (mn RON) | 500 | 700 |
| Total bids (mn RON) | 3524 | 2817 |
| Accepted amount (mn RON) | 1023 | 755 |
| Average accepted yield (%) | 2,00 | 3,92 |
| Coupon | - | 4,75 |

Source: NBR. OTP Research

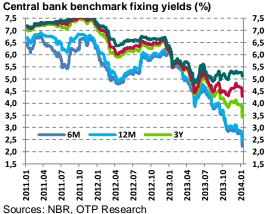
Yield curve over the past weeks (Central Bank fixing)

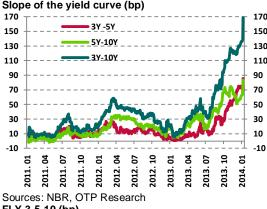


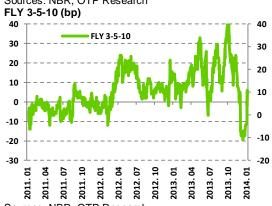
Source: NBR, OTP Research

Last data: 9.01.2014

| K(| ON GOVERI | MME | ENT SECU | RITIES | | |
|---------------|------------|-------|-----------|----------|------|------|
| | Value (%) | We | ekly chg. | (bp) YTD | chg. | (bp) |
| 6M | 2,23 | 1 | -50 | 1 | -53 | |
| 12M | 2,50 | 1 | -36 | 1 | -37 | |
| 3Y | 3,43 | 1 | -48 | 1 | -48 | |
| 5Y | 4,29 | 1 | -36 | 1 | -37 | |
| 10Y | 5,12 | 1 | -15 | 1 | -15 | |
| | S | PRE | ADS | | | |
| | Value (bp) | We | ekly chg. | (bp) YTD | chg. | (bp) |
| GERROM 3Y | 306 | 1 | -48 | 1 | -46 | |
| GERROM 5Y | 335 | 1 | -36 | 1 | -37 | |
| GERROM 10Y | 318 | 1 | -15 | 1 | -14 | |
| 3Y -5Y | 86 | 1 | 12 | • | 12 | |
| 5Y -10Y | 84 | 1 | 21 | • | 22 | |
| 3Y-10Y | 169 | 1 | 33 | • | 33 | |
| FLY 3-5-10 | -2 | ⇑ | 9 | Û | 10 | |
| | CDS N | IID : | SPREADS | | | |
| | Value (bp) | We | ekly chg. | (bp) YTD | chg. | (bp) |
| 3Y EURO | 108 | 1 | -5 | 1 | -9 | |
| 5Y EURO | 162 | 1 | -5 | 1 | -9 | |
| Source: Reute | - | | | | | |









T - bills auctions in January (in RON)

| ISIN | Auction date | Settlement | Maturity | Months | Indicative target amount |
|--------------|--------------|------------|------------|--------|--------------------------|
| | | date | | | (RON) |
| RO1414CTN019 | 09.01.2014 | 13.01.2014 | 14.07.2014 | 6 | 500.000.000 |
| RO1415CTN024 | 23.01.2014 | 27.01.2014 | 26.01.2015 | 12 | 1.000.000.000 |

Sources: Ministry of Finance

Bond auctions in January (in RON)

| ISIN | Auction date | SSON auction date | Settlement date | Maturity | Residual Maturity (years) | Cupon | Indicative target amount (RON) | Indicative target amount SSON* (RON) |
|--------------|-----------------|-------------------|--------------------|------------|------------------------------|-------|--------------------------------|--|
| RO1316DBN053 | 06.01.2014 | 07.01.2014 | 08.01.2014 | 29.08.2016 | 2,6 | 4,75 | 700.000.000 | 70.000.000 |
| RO1121DBN032 | 13.01.2014 | 14.01.2014 | 15.01.2014 | 11.06.2021 | 7,4 | 5,95 | 500.000.000 | 50.000.000 |
| RO1227DBN011 | 16.01.2014 | 17.01.2014 | 20.01.2014 | 26.07.2027 | 13,5 | 5,8 | 100.000.000 | 10.000.000 |
| RO1318DBN034 | 20.01.2014 | 21.01.2014 | 22.01.2014 | 28.11.2018 | 4,9 | 5,6 | 500.000.000 | 50.000.000 |
| RO1323DBN018 | 27.01.2014 | 28.01.2014 | 29.01.2014 | 26.04.2023 | 9,2 | 5,85 | 500.000.000 | 50.000.000 |

Sources: Ministry of Finance

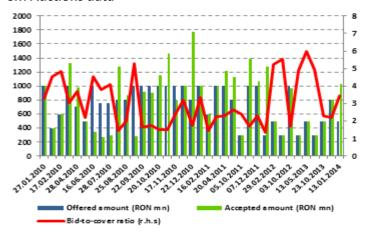
Note:* Supplementary sessions of competitive offers

Bond auctions in January (in EUR)

| ISIN | Auction date | Settlement date | Maturity | Residual maturity (years) | Indicative target amount (EUR) |
|--------------|--------------|-----------------|------------|---------------------------|--------------------------------|
| RO1419DBE013 | 23.01.2014 | 27.01.2014 | 21.01.2019 | 3.4 | 200.000.000 |

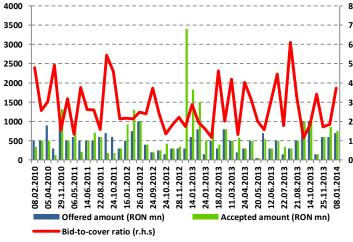
Sources: Ministry of Finance

6M Auctions data



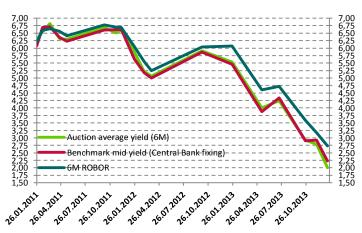
Sources: NBR, OTP Research

3Y Auctions data



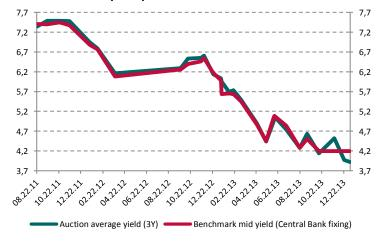
Sources: NBR, OTP Research

6M Interest rates (RON)



Sources: NBR, OTP Research

3Y Interest rates (RON)



Sources: NBR, OTP Research

Last data: 9.01.2014

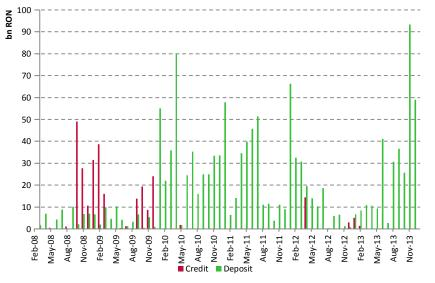


MM: NBR cut the base rate as expected to 3.75% and lowered the required reserves for RON and FX

The Central Bank cut the base rate by 25 bps to 3.75% in a widely expected move. Surprisingly, NBR slashed the required reserves ratio for FX liabilities by 2 pp to 18% which is estimated to free up EUR 500 mn. The decrease of RON required reserves by 3 pp to 12% was less of a surprise as the governor suggested before that such a move was on the cards. This is estimated to release RON 4 bn. The easing of monetary policy is justified given the inflation expectations for next year (the NBR sees it around 1% YoY in H1 2014) and the lack of lending (private loans dropped by 4.1% YoY in November). Isarescu also pointed out that the CB had more tools left to continue relaxing the monetary policy, especially given the size of required reserves ratio compared to Romania's peers. Considering this and the low inflation pressure, we expect more relaxation in the form of aditional base rate cut to 3.5% and do not exclude another cut in RON reserves ratio later this year.

According to Mugur Isarescu, liquidity is unevenly distributed in the banking system, thereby some banks my use this as an opportunity to lend more while others could repay debt. The current level of money market rates corresponds to an excess liquidity of RON 6-8 bn as estimated by NBR. December data showed that the ON deposit at the standing facility remained high, having a daily average of RON 3 bn.

Deposits to the ON standing facility offered by the CB were still high in December, at a daily average of RON 3 bn

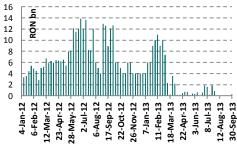


Sources: NBR, OTP Research

| Last data: 9.01. | 2011 | | | | |
|---|--|------------------------|------------------------------|---|-----------------------------|
| MID INTEREST | RATES | | | | |
| | Value (%) | We | ekly chg. (bp) | ΥT | D chg. (bp) |
| repo rate | 3,75 | 1 | -25 | 1 | -25 |
| ROBOR ON | 1,18 | 1 | -48 | 1 | -56 |
| ROBOR 3M | 2,16 | Φ. | -28 | 1 | -28 |
| ROBOR 6M | 2,79 | Φ. | -20 | 1 | -20 |
| ROBOR 9M | 2,96 | 1 | -14 | 1 | -14 |
| ROBOR 1Y | 3,03 | 1 | -13 | 1 | -12 |
| INTERBANK DE | POSITS | | | | |
| , | /alue (mn RON) | W | ly chg. (mn RON) | YTI | Chg. (mn RON) |
| outstanding | 3.192,5 | | -1446,7 | | -1446,7 |
| MID SWAP PO | INTS | | | | |
| | Value (bp) | We | ekly chg. (bp) | ΥT | D chg. (bp) |
| | _ | | 4 | _ | |
| USDRON 1W | 5 | Φ. | -4 | 1 | -4 |
| | 5 29 | Î. | -4 -7 | î ↑ | -4 -6 |
| USDRON 1M | - | | • | | • |
| USDRON 1M | 29 | 1 | -7 | 1 | -6 |
| USDRON 1W USDRON 1M USDRON 3M EURRON 1W EURRON 1M | 29 104 | Û Û | -7 -13 | Û Û | -6 -13 |
| USDRON 1M USDRON 3M EURRON 1W | 29 104 6 | Û Û | -7 -13 -6 | † † | -6 -13 -4 |
| USDRON 1M USDRON 3M EURRON 1W EURRON 1M | 29 104 6 39 169 | † † | -7 -13 -6 -8 | † † | -6 -13 -4 -6 |
| USDRON 1M USDRON 3M EURRON 1W EURRON 1M EURRON 3M | 29 104 6 39 169 | † † † | -7 -13 -6 -8 | † † † | -6 -13 -4 -6 -8 |
| USDRON 1M USDRON 3M EURRON 1W EURRON 1M EURRON 3M | 29 104 6 39 169 S SWAPS | † † † | -7 -13 -6 -8 -83 | † † † | -6 -13 -4 -6 -8 |
| USDRON 1M USDRON 3M EURRON 1W EURRON 1M EURRON 3M MID EUR BASI | 29 104 6 39 169 S SWAPS Value (bp) | ↓ ↓ ↓ ↓ | -7 -13 -6 -8 -83 | A1 | -6 -13 -4 -6 -8 |
| USDRON 1M USDRON 3M EURRON 1W EURRON 1M EURRON 3M MID EUR BASI | 29 104 6 39 169 S SWAPS Value (bp) | ↓ ↓ ↓ ↓ We | -7 -13 -6 -8 -83 | → ↑ ↑ ↑ ↑ ↑ ↑ ↑ ↑ ↑ ↑ ↑ ↑ ↑ ↑ ↑ ↑ ↑ ↑ ↑ | -6 -13 -4 -6 -8 |

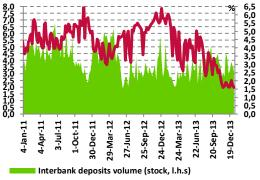
Source: Reuters

Repo operations since 2012



Sources: NBR, OTP Research

Interbank deposits stock and average interest rate

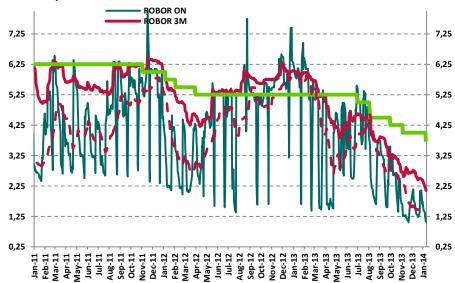


Interest rate of interbank deposits stock (average, r.h.s)

Sources: NBR, OTP Research



Most important MM instruments' evolution



Sources: NBR, OTP Research



WEEKLY REPORT - ROMANIA

Disclaimer

OTP Bank Romania S.A. does not intend to present this document as an objective or independent explanation of the matters contained therein. This document a) has not been prepared in accordance with legal requirements designed to promote the independence of investment research, and b) is not subject to any prohibition on dealing ahead of the dissemination of investment research.

This communication does not contain a comprehensive analysis of the described issues. This report is issued for information purposes only and should not be interpreted as a suggestion, an invitation or an offer to enter into any transaction, as an investment advice, and it does not constitute legal, tax or accounting advice. Also it is not and should not be considered a recommendation for investment in financial instruments according to NSC Regulations no. 32/2006 and 15/2006.

Information herein reflects current market practices. Additional information may be available on request. This document is intended only for the direct and sole use of the selected customers of OTP Bank Romania S.A. Any form of reproduction or redistribution to any other person that the intended recipients, including publication in whole or in part for any purpose, must not be made without the express written agreement of OTP Bank Romania S.A.

Although the information in this document has been prepared in good faith from sources which OTP Bank Romania S.A. believes to be reliable, we do not represent or warrant its accuracy and such information may be incomplete or condensed. The issuer of this report does not claim that the information presented herein is perfectly accurate or complete. However it is based on sources available to the public and widely believed to be reliable. Also the opinions and estimates presented herein reflect a professional subjective judgment at the original date of publication and are therefore subject to change thereafter without notice. Furthermore there can be no guarantees that any market developments will unfold as forecasted. Opinions and estimates constitute our judgment and are subject to change without notice.

OTP Bank Romania S.A. may have issued reports that are different or inconsistent with the information expressed within this report and is under no obligation to update or keep current the information contained herein.

OTP Bank Romania S.A. may hold a position or act as market maker in the financial instrument of any issuer discussed herein or act as advisor or lender to such issuer. This document is not intended to provide the basis for any evaluation of the financial instruments discussed herein. In particular, information in this document regarding any issue of new financial instruments should be regarded as indicative, preliminary and for illustrative purposes only, and evaluation of any such financial instruments should be made solely on the basis of information contained in the relevant offering circular and pricing supplement when available. OTP Bank Romania S.A. does not act as a fiduciary for or an advisor to any prospective purchaser of the financial instruments discussed herein and is not responsible for determining the legality or suitability of an investment in the financial instruments by any prospective purchaser.

This report is not intended to influence in any way or to be considered a substitute to research and advice centred on the specific investment objectives and constraints of the recipient (including tax concerns) therefore investors should obtain individual financial advice. Before purchasing or selling financial instruments or engaging investment services, please examine the prospectuses, regulations, terms, agreements, notices, fee letters, and any other relevant documents regarding financial instruments or investment services described herein in order to be capable of making a well-advised investment decision. Please refer to your competent adviser for advice on the risks, fees, taxes, potential losses and any other relevant conditions before you make your investment decision regarding financial instruments or investment services described herein. OTP Bank Romania S.A. in compliance with the applicable law, assumes no responsibility, obligation, warranty or guarantee whatsoever for any direct or indirect damage (including losses arising from investments), or for the costs or expenses, detrimental legal consequences or other sanctions (including punitive and consequential damage) sustained by any natural or legal person as a result of the purchase or sale of financial instruments or engaging investment services described herein, even if OTP Bank Romania S.A. was warned of the possibility of such occurrences.

Figures described herein refer to the past and past performance is not a reliable indicator of future results.

Investments in financial instruments carry a certain degree of risk (fluctuation of share prices, uncertainty of dividend, yields and / or profits, exchange rate fluctuations, etc.). The capital invested is not guaranteed, investment gains, usually assumed proportionate to risk, and past performance of financial instruments is not a guarantee for future performance.

Please note that the Internet is not a secure environment and OTP Bank Romania S.A. does not accept any liability for any loss caused by the result of using this report in a form altered or delayed by the wilful or accidental interception, corruption or virus infection.

All rights reserved – OTP Bank Romania S.A. (registered seat: Street Buzesti, no. 66-68, 1st district Bucharest, Romania; company registration number: 01-10-041585; NBR registration no RB-PJR-40-028/1999; for further information please refer to: https://www.otpbank.ro/en).

This document has been provided to the recipients upon their prior request. Your abovementioned permission may be withdrawn by an e-mail addressed to mihaela.neagu@otpbank.ro or a written mail addressed to OTP Bank Romania S.A , Buzesti Street, no. 66-68, 1st district, Bucharest, Romania. Please refer to your name and e-mail address in both cases.