## **Otp** Research

# **GDP REPORT**

8 September 2015

Slower than expected economic advance in Q2 2015; we revise our 2015 growth forecast to 3.7%, down from 4%.

- Following a remarkable positive surprise (4.3% YoY) in the first quarter of 2015, Romania's Q2 GDP data was highly disappointing (see Chart 1), as the NIS reported only a 3.3% annual gain (gross data, slightly higher than the 3.2% advance indicated by the flash estimate in the middle of August), in contrast with the initial market consensus of 4.1%/4.8% YoY (Reuters/ Bloomberg).
- On QoQ basis, the economy showed a sluggish 0.1% advance in Q2, after the first quarter's 1.4% hike (SWDA data). At the same time, the National Institute of Statistics revised significantly its seasonally adjusted statistics, pointing to a somewhat less impressive growth path for the latest period (see Chart 3). It may be also worth noting that while the gross data seems to be characterized by sharp movements, the newly revised SWDA figures point to a smoother evolution, as according to these the economy decelerated only to 3.7% YoY in Q2, following first quarter's 3.8% YoY growth (see Chart 4). In this particular case, we suspect that the latter measure may be a less noisy indicator in the assessment of the underlying trends.
- On the expenditure side, households' consumption had the largest contribution to the annual growth for the sixth consecutive quarter (Chart 5), even if it advanced somewhat slower in QoQ terms (+0.5%, SWDA data). Net export was the weakest point, after it shaved off 1.5% from the overall increase, as the advance of imports outpaced that of exports. Probably one of the most positive messages of the Q2 data was the benign evolution of gross fixed capital formation, which rose by 2.8% QoQ and 7.9% YoY, maintaining its increasing trend since Q1 2014 (Chart 7), after it was supported primarily by private investments, presumably also due to EU fund absorption (Chart 8), while public investments could be more sluggish.
- Turning to the production side, the sector of market services was still the main driver of the economy, led by the IT&C segment, which gained further steam in the second quarter of the year (5.3% QoQ and 15.0% YoY), while the real estate activities' value added also got momentum (4.5% QoQ in Q2 vs. 0.7% in Q1). On the other hand, industry's contribution to growth had almost evaporated (see Chart 4), similarly to the construction sector.
- Looking ahead, we expect that consumption expenditures should continue to be the most important element of growth, as reflected by early retail trade data too (Chart 9). Nonetheless, consumption growth may be bolstered by favourable employment outlook (Chart 10), as well as by increasing incomes of households (Chart 11 and 12), while government measures, such as June's VAT reduction on food products, and the recently announced wage increases in the public sector should have also positive impact on expenditures. At the same time, consumer lending showed some promising signs too, at least in the case of RON credits. It is expected that the robust growth of consumption could guide entrepreneurs to launch investments too. Nevertheless, the outlook of net exports seems to be cloudier, as the strengthening domestic demand already started push up imports, while global growth appears to have lost steam, particularly in the case of emerging markets.
- Excluding the agriculture sector, where a declining trend is expected for the rest of the year due to the unfavourable weather conditions (Chart 13), the country's economy could pick up in the third quarter, as early survey data also suggests (Chart 14), but should lose some steam in the last quarter, after households may postpone some planned expenditures ahead of the newer VAT reduction at beginning of 2016. As in the last few quarters, market services may play an important role in Q3's acceleration. Regarding the real estate sector, beyond the recent upswing reflected by Q2 value added data, we see other positive signs in the case of dwelling prices (Chart 15), while mortgage-based lending also started to revive (Chart 16), presumably with favourable impacts on the construction sector in the long term.
- Despite the anticipated pick up of the economic activity, we revised downward our 2015 growth projection to 3.7% from 4%, in the light of the weaker than expected Q2 GDP data and the negative effect of the summer drought, which is likely to weigh on agriculture's output, especially in Q3. At the same time, we note that the recent drop in oil prices is supposed to translate into a positive effect on households' disposable income.

## Headquarter Treasury Sales

Alexandru Tibuleac +40 372 31 85 85 alexandru.tibuleac@otpbank.ro

Alina Gheorghita +40 372 31 85 84 alina.gheorghita@otpbank.ro

Corina Bejan +40 21 308 1560 corina.bejan@otpbank.ro

Andreea Nica +40 21 307 58 27 andreea.nica@otpbank.ro

#### **Regional Treasury Sales**

Szilamer Kozma - Cluj +40 755 000 400 szilamer.kozma@otpbank.ro

Tudor Zaman - Bucuresti +40 372 31 85 86 tudor.zaman@otpbank.ro

Laura Sirbu - Bucuresti +40 372 31 85 83 laura.sirbu@otpbank.ro

Alexandru Sabin - Arad +40 730 577 959 alexandru.sabin@otpbank.ro

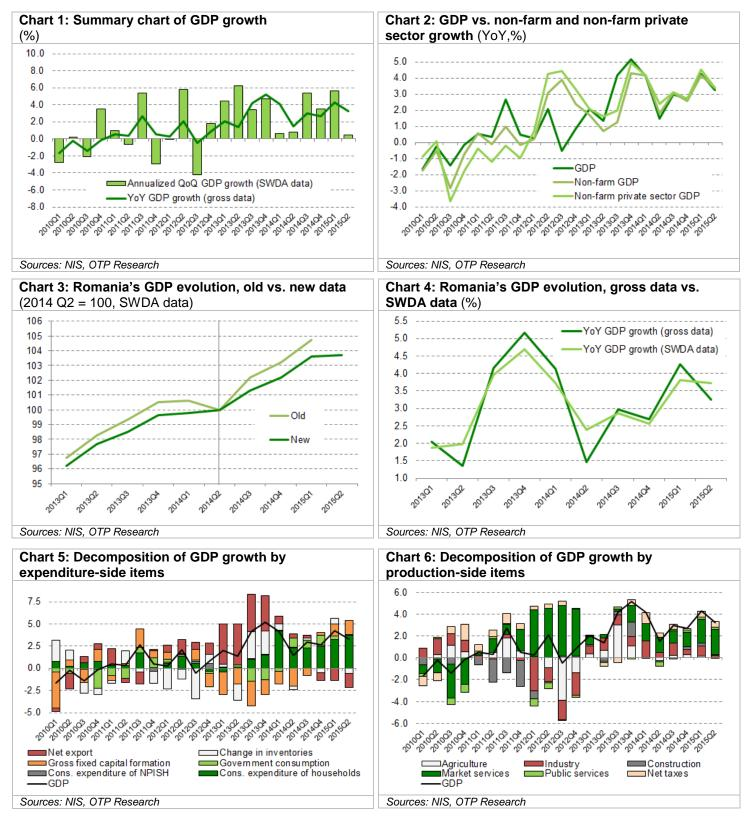
#### Analyst

Csaba Bálint +40 21 307 58 96 csaba.balint@otpbank.ro

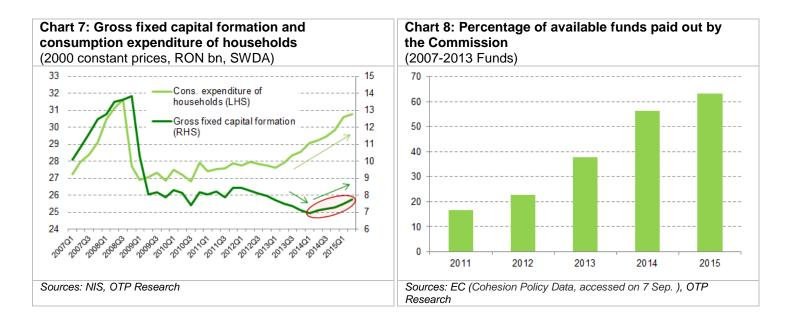


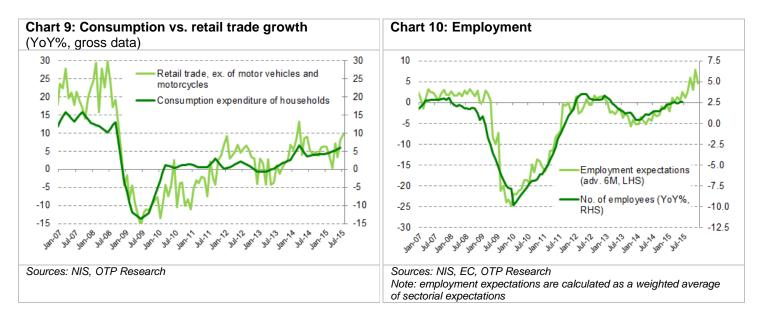
- Regarding 2016, we also lowered our growth projection by 0.3 percentage-points to 3.7%, as the standard VAT rate will be reduced to 20% instead of 19%, while most of the other fiscal loosening measures were postponed until 2017. Nonetheless, the gradual implementation of the easing package should have beneficial impact on public finances.
- Overall, we maintain our positive opinion on Romania's economic outlook, underscoring also the country's low debt ratios and improved macroeconomic stability. Among the main risks, the deterioration of global growth outlook should be mentioned with potential negative secondary impacts on external demand. However, the CEE region, including Romania seems to be less vulnerable in the face of such unfavourable effects.

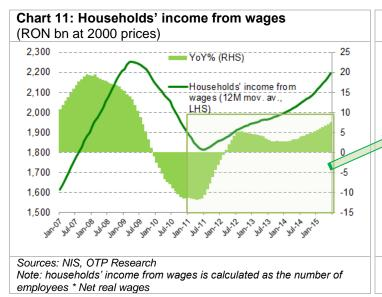
### Chart set:

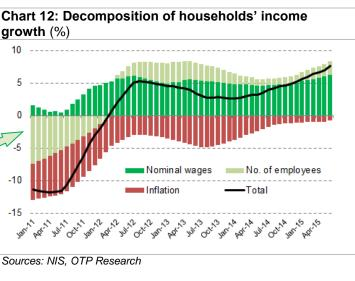




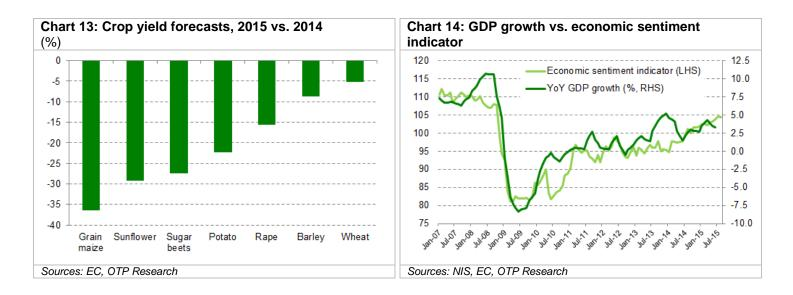


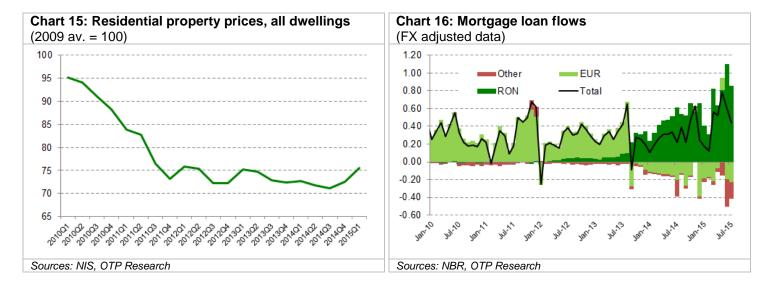














#### Disclaimer

OTP Bank Romania S.A. does not intend to present this document as an objective or independent explanation of the matters contained therein. This document a) has not been prepared in accordance with legal requirements designed to promote the independence of investment research, and b) is not subject to any prohibition on dealing ahead of the dissemination of investment research.

This communication does not contain a comprehensive analysis of the described issues. This report is issued for information purposes only and should not be interpreted as a suggestion, an invitation or an offer to enter into any transaction, as an investment advice, and it does not constitute legal, tax or accounting advice. Also it is not and should not be considered a recommendation for investment in financial instruments according to NSC Regulations no. 32/2006 and 15/2006.

Information herein reflects current market practices. Additional information may be available on request. This document is intended only for the direct and sole use of the selected customers of OTP Bank Romania S.A. Any form of reproduction or redistribution to any other person that the intended recipients, including publication in whole or in part for any purpose, must not be made without the express written agreement of OTP Bank Romania S.A. Although the information in this document has been prepared in good faith from sources which OTP Bank Romania S.A. believes to be reliable, we do not represent or warrant its accuracy and such information may be incomplete or condensed. The issuer of this report does not claim that the information presented herein is perfectly accurate or complete. However it is based on sources available to the public and widely believed to be reliable. Also the opinions and estimates presented herein reflect a professional subjective judgment at the original date of publication and are therefore subject to change thereafter without notice. Furthermore there can be no guarantees that any market developments will unfold as forecasted. Opinions and estimates constitute our judgment and are subject to change without notice.

OTP Bank Romania S.A. may have issued reports that are different or inconsistent with the information expressed within this report and is under no obligation to update or keep current the information contained herein.

OTP Bank Romania S.A. may hold a position or act as market maker in the financial instrument of any issuer discussed herein or act as advisor or lender to such issuer. This document is not intended to provide the basis for any evaluation of the financial instruments discussed herein. In particular, information in this document regarding any issue of new financial instruments should be regarded as indicative, preliminary and for illustrative purposes only, and evaluation of any such financial instruments should be made solely on the basis of information contained in the relevant offering circular and pricing supplement when available. OTP Bank Romania S.A. does not act as a fiduciary for or an advisor to any prospective purchaser of the financial instruments by any prospective purchaser.

This report is not intended to influence in any way or to be considered a substitute to research and advice centred on the specific investment objectives and constraints of the recipient (including tax concerns) therefore investors should obtain individual financial advice. Before purchasing or selling financial instruments or engaging investment services, please examine the prospectuses, regulations, terms, agreements, notices, fee letters, and any other relevant documents regarding financial instruments or investment services described herein in order to be capable of making a well-advised investment decision. Please refer to your competent adviser for advice on the risks, fees, taxes, potential losses and any other relevant conditions before you make your investment decision regarding financial instruments or investments or investment services described herein. OTP Bank Romania S.A. in compliance with the applicable law, assumes no responsibility, obligation, warranty or guarantee whatsoever for any direct or indirect damage (including losses arising from investments), or for the costs or expenses, detrimental legal consequences or other sanctions (including punitive and consequential damage) sustained by any natural or legal person as a result of the purchase or sale of financial instruments or engaging investment services described herein.

Figures described herein refer to the past and past performance is not a reliable indicator of future results. Investments in financial instruments carry a certain degree of risk (fluctuation of share prices, uncertainty of dividend, yields and / or profits, exchange rate fluctuations, etc.). The capital invested is not guaranteed, investment gains, usually assumed proportionate to risk, and past performance of financial instruments is not a guarantee for future performance.

Please note that the Internet is not a secure environment and OTP Bank Romania S.A. does not accept any liability for any loss caused by the result of using this report in a form altered or delayed by the wilful or accidental interception, corruption or virus infection.

All rights reserved – OTP Bank Romania S.A. (registered seat: Street Buzesti, no. 66-68, 1st district Bucharest, Romania; company registration number: 01-10-041585; NBR registration no RB-PJR-40-028/1999; for further information please refer to: https://www.otpbank.ro/en).

This document has been provided to the recipients upon their prior request. Your abovementioned permission may be withdrawn by an e-mail addressed to <u>csaba.balint@otpbank.ro</u> or a written mail addressed to OTP Bank Romania S.A , Buzesti Street, no. 66-68, 1st district, Bucharest, Romania. Please refer to your name and e-mail address in both cases.