

BALANCE OF PAYMENTS REPORT

28 August 2017

Collapsing EU fund absorption temporarily took toll on Romania's external financing capacity; C/A deficit continued to widen, as expected

- The key external balance indicators of Romania remained on a downward trajectory in the second quarter of this year (Chart 1). The country's external financing capacity (EFC1, which is the sum of the current account and the capital account) registered a sharp fall, from -0.8% of GDP in Q1, to -1.5%. Simultaneously, the earlier modest surplus of the EFC2 indicator (EFC1 plus neterrors and omissions; in our opinion, the first best measure for underlying trends) also dissipated in Q2. The unfavourable developments were chiefly the results of collapsing EU fund absorption (Chart 3) and, to a lesser extent, of the widening current account deficit (Chart 4). On past form, we suspect that the sharp fall in EU transfers could be gradually reversed.
- Romania's C/A gap was at 2.7% of GDP as of June 2017 up from March's 2.6%, reaching its highest value since the beginning of 2013, but admittedly, this level still appears to be low compared to its long-term average.
- The slowlybut steadilyrising C/A gap in Q2 was in line with the more general economic picture of Romania: with the already robust economic growth being propelled further by fiscal measures, the current account deficit is set to climb higher. Meanwhile, the rising financing need of the government sector started to weigh on balance indicators (Chart 2). However, despite the favourable economic conditions, the double-digit wage growth and record-low unemployment rate, the private sector still seems to be much more cautious than before the outburst of the financial crisis, keeping the country on a sustainable path. At the same time, external indebtedness is also low, even compared to Romania's peers in the CEE region, while FX reserves are more than adequate.
- Beside the modest increase of the C/A deficit, the rising trade gap and the shrinking surplus in the balance of services played the key role (Chart 4). The strong revival of the EU's economy helped the export of goods to perform quite well (Chart 5) but this was not enough to outpace domestic-demand-fuelled imports' growth. In this context, the balance of goods posted a larger deficit than a quarter earlier (5.8% of GDP vs. 5.5%). Simultaneously, a turning point started to take shape in services (Chart 6). We recall that the surplus of the services' account played an important role in maintaining the external balance indicators at favourable levels as, among others, expanding transport companies and the success story of Romania's IT&C sector supported the export of services. Nonetheless, unlike imports (which got a boost from the demand-sensitive travel segment), exports apparently started to lose impetus recently. It could be too soon to declare an end of the increasing trajectory of services' surplus at the moment, as the most recent slack may provide a false signal. However, the consequences of the tight labour market, including limited free workforce and swiftly rising wages, are set to pull back export's growth in the medium term.
- Primary incomes, another important component of the C/A, partially offset the negative impacts coming from the balance of goods and services, after they registered a smaller deficit in Q2 (2.4% of GDP, down from Q1's 2.8% Chart 4). Nonetheless, we think that this improvement was rather transitory, and owing to the divergent timing in the disbursement of agricultural subsidies, the deficit of the primary income balance will rise in the next quarter.
- Despite the modest setback in Q2, overall, net inflows of foreign direct investments stood at healthy levels, slightly exceeding 2% of GDP (Chart 7). In the light of the supportive global environment, with a revival in the EU's economyand still loose monetary conditions, we expect FDI inflows to remain robust. But Romania's attractiveness as an investment target may be dampened byworries around the government budget as well as unpredictable fiscal policies.
- Romania's gross external debt without intercompanyloans (which are more FDI-like than debt)
 modestly increased in Q2 (Chart 8), after the Ministry of Finance tapped international capital
 markets in April. Simultaneously, banking institutions continued to reduce their debts, helping
 to keep the indicator below the 40% threshold.

Headquarter Treasury Sales

Alexandru Tibuleac

+40372318585 alexandru.tibuleac@otpbank.ro

Ionut Constandache

+40372 31 85 86 ionut.constandache@otpbank.ro

Corina Bejan

+40372318587 corina.bejan@otpbank.ro

Andreea Nica

+40755 000 106 andreea.nica@otpbank.ro

Regional Treasury Sales

Szilamer Kozma - Cluj +40755 000 400 szilamer.kozma@otpbank.ro

Tudor Zaman - Bucuresti +40755 000 199 tudor.zaman@otpbank.ro

Alexandru Sabin - Arad +40730577959 alexandru.sabin@otpbank.ro

Chief Economist Gergely Tardos +36 1 374 7273 tardos g@otpbank.hu

Analyst

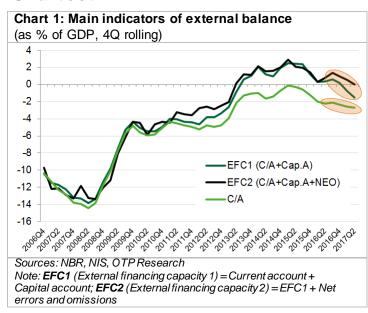
Csaba Bálint

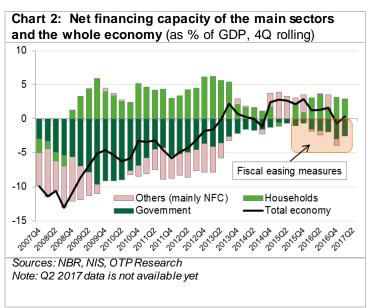
+4021 307 58 96 csaba.balint@otpbank.ro

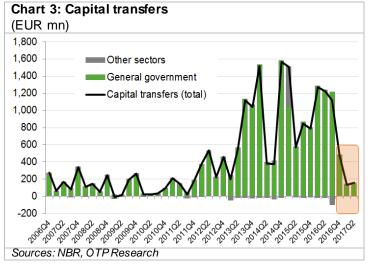


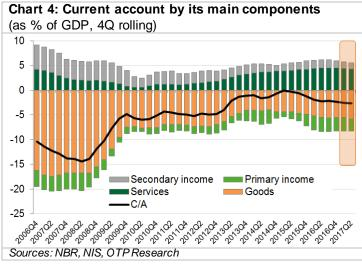
Regarding the outlook, we continue to expect that Romania's C/Adeficit will increase to 3.4% at the end of 2017, and may
widen slightly further, to 3.7% in 2018. Nonetheless, this gap could be broadly covered by EU funds and FDI inflows. We
also think that after a definitely disappointing start, EU fund absorption will slowly improve in the following quarters, while
uncertainties around fiscal policies will remain the primary risk on the domestic front.

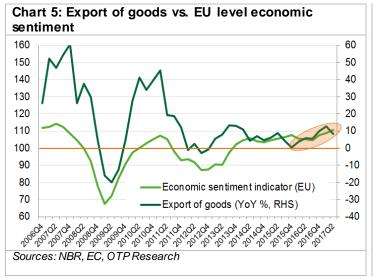
Chart set:

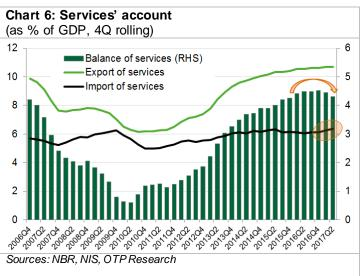




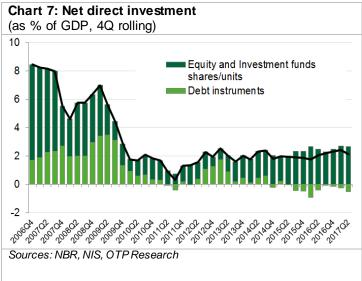


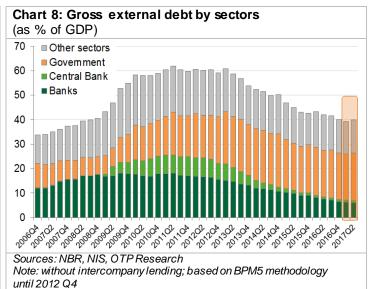


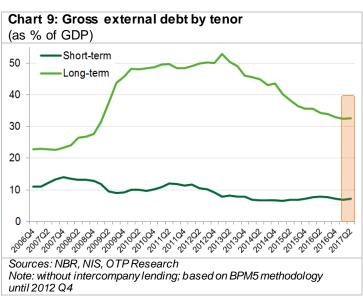


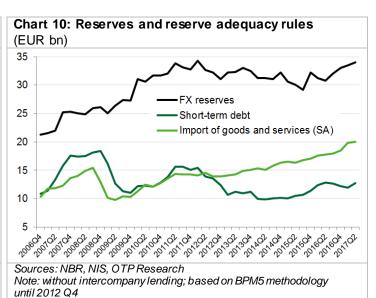












REPORT - ROMANIAN BALANCE OF PAYMENTS



Disclaimer

OTP Bank Romania S.A. does not intend to present this document as an objective or independent explanation of the matters contained therein. This document a) has not been prepared in accordance with legal requirements designed to promote the independence of investment research, and b) is not subject to any prohibition on dealing ahead of the dissemination of investment research.

This communication does not contain a comprehensive analysis of the described issues. This report is issued for information purposes only and should not be interpreted as a suggestion, an invitation or an offer to enter into any transaction, as an investment advice, and it does not constitute legal, tax or accounting advice. Also it is not and should not be considered a recommendation for investment in financial instruments according to NSC Regulations no. 32/2006 and 15/2006.

Information herein reflects current market practices. Additional information may be available on request. This document is intended only for the direct and sole use of the selected customers of OTP Bank Romania S.A. Any form of reproduction or redistribution to any other person that the intended recipients, including publication in whole or in part for any purpose, must not be made without the express written agreement of OTP Bank Romania S.A. Although the information in this document has been prepared in good faith from sources which OTP Bank Romania S.A. believes to be reliable, we do not represent or warrant its accuracy and such information may be incomplete or condensed. The issuer of this report does not claim that the information presented herein is perfectly accurate or complete. How everit is based on sources available to the public and widely believed to be reliable. Also the opinions and estimates presented herein reflect a professional subjective judgment at the original date of publication and are therefore subject to change thereafter without notice. Furthermore there can be no guarantees that any market developments will unfold as forecasted. Opinions and estimates constitute our judgment and are subject to change without notice.

OTP Bank Romania S.A. may have issued reports that are different or inconsistent with the information expressed within this report and is under no obligation to update or keep current the information contained herein.

OTP Bank Romania S.A. may hold a position or act as market maker in the financial instrument of any issuer discussed herein or act as advisor or lender to such issuer. This document is not intended to provide the basis for any evaluation of the financial instruments discussed herein. In particular, information in this document regarding any issue of new financial instruments should be regarded as indicative, preliminary and for illustrative purposes only, and evaluation of any such financial instruments should be made solely on the basis of information contained in the relevant offering circular and pricing supplement when available. OTP Bank Romania S.A. does not act as a fiduciary for or an advisor to any prospective purchaser of the financial instruments discussed herein and is not responsible for determining the legality or suitability of an investment in the financial instruments by any prospective purchaser.

This report is not intended to influence in any way or to be considered a substitute to research and advice centred on the specific investment objectives and constraints of the recipient (including tax concerns) therefore investors should obtain individual financial advice. Before purchasing or selling financial instruments or engaging investment services, please examine the prospectuses, regulations, terms, agreements, notices, fee letters, and any other relevant documents regarding financial instruments or investment services described herein in order to be capable of making a well-advised investment decision. Please refer to your competent adviser for advice on the risks, fees, taxes, potential losses and any other relevant conditions before you make your investment decision regarding financial instruments or investment services described herein. OTP Bank Romania S.A. in compliance with the applicable law, assumes no responsibility, obligation, warranty or guarantee whatsoeverfor any direct or indirect damage (including losses arising from investments), or for the costs or expenses, detrimental legal consequences or other sanctions (including punitive and consequential damage) sustained by any natural or legal person as a result of the purchase or sale of financial instruments or engaging investment services described herein, even if OTP Bank Romania S.A. was warned of the possibility of such occurrences.

Figures described herein refer to the past and past performance is not a reliable indicator of future results. Investments in financial instruments carry a certain degree of risk (fluctuation of share prices, uncertainty of dividend, yields and/or profits, exchange rate fluctuations, etc.). The capital invested is not guaranteed, investment gains, usually assumed proportionate to risk, and past performance of financial instruments is not a guarantee for future performance.

Please note that the Internet is not a secure environment and OTP Bank Romania S.A. does not accept any liability for any loss caused by the result of using this report in a form altered or delayed by the wilful or accidental interception, corruption or virus infection.

All rights reserved – OTP Bank Romania S.A. (registered seat: Street Buzesti, no. 66-68, 1st district Bucharest, Romania; company registration number: 01-10-041585; NBR registration no RB-PJR-40-028/1999; for further information please refer to: https://www.otpbank.ro/en).

This document has been provided to the recipients upon their prior request. Your abovementioned permission may be withdrawn by an e-mail addressed to csaba.balint@otpbank.ro or a written mail addressed to OTP Bank Romania S.A , Buzesti Street, no. 66-68, 1st district, Bucharest, Romania. Please refer to your name and e-mail address in both cases.