### BALANCE OF PAYMENTS REPORT 22 November 2017

# Despite the deteriorating C/A balance and financing capacity, the external debt trajectory remained sustainable

- In Q3 2017, on the back of subdued EU fund absorption as well as owing to fundamental factors, Romania's external balance indicators deteriorated (see Chart 1). The sharp setback caused by falling EU funds is expected to be reversed, but the more general, slowly declining trajectory of the indicators may continue, given the country's position in the business cycle. Apparently, Romania's economy is at the peak of the cycle, fuelled also by fiscal stimulus measures. In this context, the robust domestic demand started to put pressure on the current account. Nevertheless, we do not expect a sudden explosion of the deficit in the quarters ahead.
- Foreign direct investments, supported by the buoyant external environment, and the recovery of EU fund absorption may broadly cover the gradually rising C/A gap. Therefore, and also due to the low debt ratio and robust nominal GDP growth, we think that the external debt trajectory is still on a sustainable path. Just as importantly, the size of the NBR's foreign exchange reserve seems to be adequate. Pro-cyclical fiscal measures, indeed, resulted in significantly higher risks, but these are mitigated to some extent by the fact that households are still more cautious than before the crisis (Chart 2), and companies are rather reluctant to launch large-scale investments. Undoubtedly, developments regarding the government budget should remain in the focus of attention, and a potential change in households' and companies' behaviour is also worth monitoring. We also underscore that Romania records less cheering C/A and EFC balances than some of its peers in the CEE region (Chart 12).
- At the end of Q3 2017, the C/A gap was at 2.6% of GDP, a bit wider than a quarter earlier (2.5%, see Chart 4), as the balance of goods followed downwards trajectory and the surplus of the services account dropped slightly. On the other hand, the deficit of primary incomes decreased, as companies paid smaller amounts to their foreign shareholders, which had a positive impact on the C/A balance. At the same time, the EFC1 benchmark (external financing capacity, the sum of the current account and the capital balance) fell to -1.9% of GDP, down from -1.3% a quarter earlier, mostly as a result of a significant deceleration in EU fund absorption (Chart 3). The EFC2 indicator (EFC1 plus net errors and omissions; probably the first best measure for underlying trends) also recorded a drop in Q3, pointing to 1.6% deficit. Besides the drop in EU transfers, lower net errors and omissions (NEO) also played an important role in the widening gap (NEO reflect the imbalances resulting from imperfections in source data and compilation of the balance of payments accounts).
- The details of the Q3 statistics show that the trade balance gap widened (Chart 4), chiefly driven by higher demand for consumer goods (Chart 5). Other product types had only a modest impact on the C/A balance. A significant portion of intermediate goods is imported to produce other products for exports, while the demand for capital goods remained weak owing to subdued investment activity (Chart 6). In the case of services, the surplus remained very large, at 4.3% of GDP, but less than the 4.5% a quarter earlier (Chart 7). The import of services got impetus chiefly on the back of the demand-sensitive travel segment. Simultaneously, exports pointed to a slower growth pace as IT&C, transport and other business services lost some momentum. It appears that the shortage of qualified workforce started to weigh on the export of services.
- Net inward FDI flows were robust, reaching 2.5% of GDP in Q3, up from 2.3% in Q2 (Chart 8). Their structure was also healthy, with the equity portion driving the positive inflow.
- The robust FDI flow and still modest external financing gap helped Romania's external debt to decrease. The debt ratio (excluding intercompany lending) dropped by 1.5 percentage-points, to 37% in Q3 2017 (Chart 9&10). Commercial banks continued to scale back their liabilities, but the external debt of the government also eased, after a loan repayment to the European Commission in September. The drop in the case of the government debt is probably rather temporary, as the Ministry of Finance tapped external markets in October, issuing bonds in value of EUR 1 billion.
- Chiefly due to the revisions to the historical balance of payment data, as well as stronger-thanexpected GDP growth, we expect Romania's current account deficit to end this year at 3% of GDP, 0.4 percentage points lower than we <u>previously</u> thought. Nevertheless, we left our 2018 C/A gap projection unchanged at 3.7%.



### Headquarter Treasury Sales

Ionut Constandache +40372 31 85 86 ionut.constandache@otpbank.ro

Corina Bejan +40372 31 85 84 corina.bejan@otpbank.ro

Anamaria Toma +40372 31 85 85 anamaria.toma@otpbank.ro

Cristian Bodirca +40372 31 85 88 cristian.bodirca@otpbank.ro

#### **Regional Treasury Sales**

Szilamer Kozma - Cluj +40755 000 400 szilamer.kozma@otpbank.ro

Tudor Zaman - Bucuresti +40755 000 199 tudor.zaman@otpbank.ro

Alexandru Sabin - Arad +40730 577 959 alexandru.sabin@otpbank.ro

Andrei Sala – Brasov +40755 000 015 andrei.sala@otpbank.ro

#### **Chief Economist**

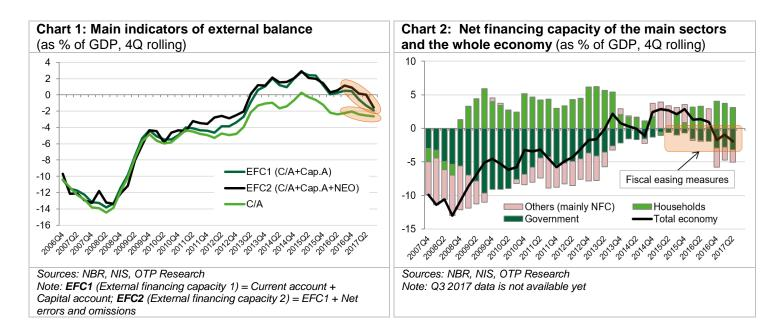
Gergely Tardos +36 1 374 7273 tardosg@otpbank.hu

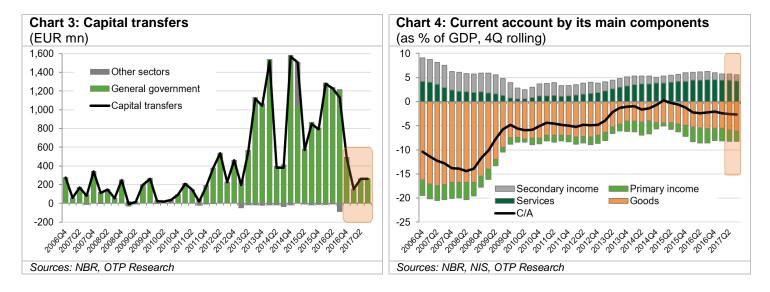
#### Analyst

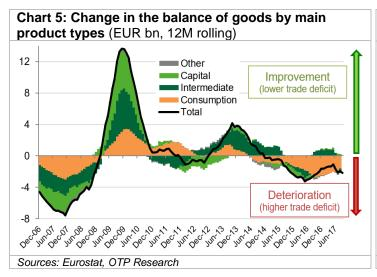
Csaba Bálint +4021 307 58 96 csaba.balint@otpbank.ro

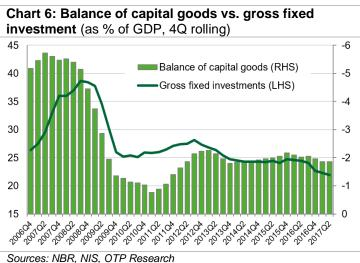
## **Of the Selection Of Contract Selection**

### Chart set:

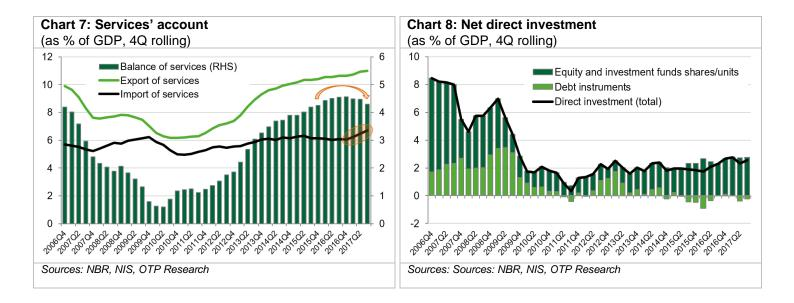


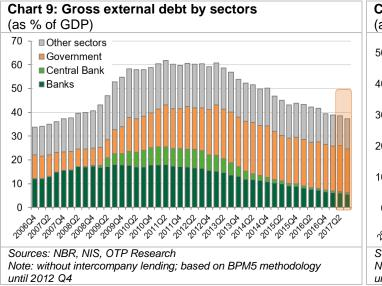


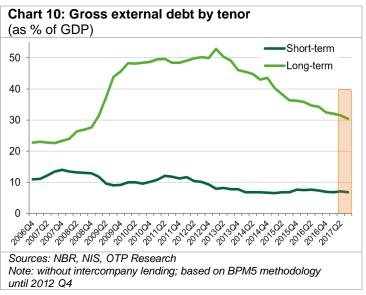




## **otp** Research







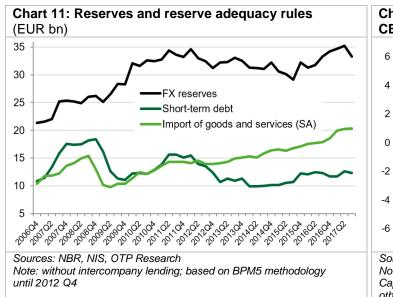
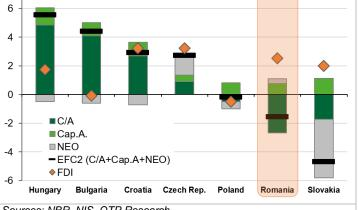


Chart 12: Main indicators of external balance in the CEE (as % of GDP, 4Q rolling)



Sources: NBR, NIS, OTP Research Note: **EFC2** (External financing capacity 2) = Current account + Capital account + Net errors and omissions; Romania as of Q3 2017, other CEE as of Q2 2017

### 😉 otp Research

### Disclaimer

OTP Bank Romania S.A. does not intend to present this document as an objective or independent explanation of the matters contained therein. This document a) has not been prepared in accordance with legal requirements designed to promote the independence of investment research, and b) is not subject to any prohibition on dealing ahead of the dissemination of investment research.

This communication does not contain a comprehensive analysis of the described issues. This report is issued for information purposes only and should not be interpreted as a suggestion, an invitation or an offer to enter into any transaction, as an investment advice, and it does not constitute legal, tax or accounting advice. Also it is not and should not be considered a recommendation for investment in financial instruments according to NSC Regulations no. 32/2006 and 15/2006.

Information herein reflects current market practices. Additional information may be available on request. This document is intended only for the direct and sole use of the selected customers of OTP Bank Romania S.A. Any form of reproduction or redistribution to any other person that the intended recipients, including publication in whole or in part for any purpose, must not be made without the express written agreement of OTP Bank Romania S.A. Although the information in this document has been prepared in good faith from sources which OTP Bank Romania S.A. believes to be reliable, we do not represent or warrant its accuracy and such information may be incomplete or condensed. The issuer of this report does not claim that the information presented herein is perfectly accurate or complete. However it is based on sources available to the public and widely believed to be reliable. Also the opinions and estimates presented herein reflect a professional subjective judgment at the original date of publication and are therefore subject to change thereafter without notice. Furthermore there can be no guarantees that any market developments will unfold as forecasted. Opinions and estimates constitute our judgment and are subject to change without notice.

OTP Bank Romania S.A. may have issued reports that are different or inconsistent with the information expressed within this report and is under no obligation to update or keep current the information contained herein.

OTP Bank Romania S.A. may hold a position or act as market maker in the financial instrument of any issuer discussed herein or act as advisor or lender to such issuer. This document is not intended to provide the basis for any evaluation of the financial instruments discussed herein. In particular, information in this document regarding any issue of new financial instruments should be regarded as indicative, preliminary and for illustrative purposes only, and evaluation of any such financial instruments should be made solely on the basis of information contained in the relevant offering circular and pricing supplement when available. OTP Bank Romania S.A. does not act as a fiduciary for or an advisor to any prospective purchaser of the financial instruments by any prospective purchaser.

This report is not intended to influence in any way or to be considered a substitute to research and advice centred on the specific investment objectives and constraints of the recipient (including tax concerns) therefore investors should obtain individual financial advice. Before purchasing or selling financial instruments or engaging investment services, please examine the prospectuses, regulations, terms, agreements, notices, fee letters, and any other relevant documents regarding financial instruments or investment services described herein in order to be capable of making a well-advised investment decision. Please refer to your competent adviser for advice on the risks, fees, taxes, potential losses and any other relevant conditions before you make your investment decision regarding financial instruments or investment services described herein. OTP Bank Romania S.A. in compliance with the applicable law, assumes no responsibility, obligation, warranty or guarantee whatsoever for any direct or indirect damage (including losses arising from investments), or for the costs or expenses, detrimental legal consequences or other sanctions (including punitive and consequential damage) sustained by any natural or legal person as a result of the purchase or sale of financial instruments or engaging investment services described herein.

Figures described herein refer to the past and past performance is not a reliable indicator of future results. Investments in financial instruments carry a certain degree of risk (fluctuation of share prices, uncertainty of dividend, yields and / or profits, exchange rate fluctuations, etc.). The capital invested is not guaranteed, investment gains, usually assumed proportionate to risk, and past performance of financial instruments is not a guarantee for future performance.

Please note that the Internet is not a secure environment and OTP Bank Romania S.A. does not accept any liability for any loss caused by the result of using this report in a form altered or delayed by the wilful or accidental interception, corruption or virus infection.

All rights reserved – OTP Bank Romania S.A. (registered seat: Street Buzesti, no. 66-68, 1st district Bucharest, Romania; company registration number: 01-10-041585; NBR registration no RB-PJR-40-028/1999; for further information please refer to: https://www.otpbank.ro/en).

This document has been provided to the recipients upon their prior request. Your abovementioned permission may be withdrawn by an e-mail addressed to <u>csaba.balint@otpbank.ro</u> or a written mail addressed to OTP Bank Romania S.A , Buzesti Street, no. 66-68, 1st district, Bucharest, Romania. Please refer to your name and e-mail address in both cases.