

REPORT ON GOVERNMENT DEFICIT

5 February 2018

Deficit dancing near 3%

- Romania's ESA deficit, the key indicator monitored by the European Commission to evaluate the budget performance of EU member states, was near 3.1% of GDP at the end of Q3 2017, a touch lower than a quarter earlier (data calculated on 4Q rolling basis, see Chart 1). This gap exceeded by a slim margin the ceiling specified under the terms of the EU's Stability and Growth Pact. Nevertheless, deficit is likely to have met or even undershot the 3% objective at the end of 2017, helped by several correction measures and Romania's strong economic performance. High-ranking officials in the Ministry of Finance also noted that the government budget registered no more than 2.8% deficit under ESA rules in 2017. Timelier cash-basis data pointed to 2.88% gap at the end of last year, in a recent report of the finance ministry. Eurostat estimates the seasonally adjusted Q3 ESA deficit at 2.5% of GDP, implying some improvement from Q2's 3.7% (revised down from 4.1%).
- We reiterate that on the back of painful consolidation efforts, supervised by the IMF and the EC, Romania's budget position improved remarkably until 2014 (Chart 3), also helping the economy to get back to a sustainable trajectory. Nonetheless, the big picture has started to change, as policy-makers decided to utilize the fiscal room to implement a series of aggressive stimulus measures. Therefore, the budget became again highly pro-cyclical, putting important pressure on the government balance. Romania's large-scale loosening policy was in contrast with the general improvement of the EU's fiscal framework. In order to keep the deficit close to the 3% limit, Romanian authorities sacrificed public investments and enforced several other correction measures, including the re-introduction of the special excise duty on fuels and extra dividends from majority state-owned companies. However, the surprisingly strong performance of the economy also helped to keep the gap under control.
- Admittedly, revenues seemed to stabilize near 31% of GDP in Q3, after a period of sharp falls triggered by tax cuts (Chart 2). This level is still extremely low compared to other EU countries (for further details see our previous report) and therefore it continues to represent an important bottleneck for government finances. Production tax collection remained subdued, even if VAT revenues rebounded in Q3 (Charts 4 and 5), after Q2's definitely disappointing performance. The sluggish evolution of production taxes was mainly offset by rising social security contributions, which were helped by the booming economy and exceptionally tight labour market.
- The worrisome trends on the expenditure side were not contained in Q3. Labour compensation increased further, but indeed at a slightly slower pace, reaching almost 9.4% of GDP, a new multi-year peak (Chart 6). Undoubtedly, a ratio exceeding 9% is not an extreme one in the EU28 (the EU average was at 10% at the end of Q3 2017), but this indicator masks the fact that Romania persistently suffers from low revenue collection. Personal expenses compared to general government revenues (an alternative measure, which more accurately reflects the budget's capacity to sustain public wages) reveal a concerning picture (Chart 7). On average, Romania's government spent RON 30.4 out of RON 100 collected revenue in Q3 2017. This is significantly higher than the similar indicator for the EU28 (22.2). In addition, the ratio is set to increase further in 2018, given new wage hikes. Admittedly, salary increases are almost unavoidable due to the tight conditions on the labour market and as these also help to keep qualified workforce in the country, but more prudent policies would be welcome in order to preserve budget equilibrium.
- Similarly to the previous quarters, the main tool to keep the deficit under control was sacrificing investments (Chart 6). Romania usually registers significantly higher capital expenditures than the EU average, a rather common feature for countries with weak infrastructure. However, this has changed recently (Chart 8). A pick-up in public investments is still expected in 2018, underpinned by higher EU fund absorption; but negative risks prevail.
- With a quite stretched budget plan, this year's 3% deficit target appears to be challenging too. The plan relies on 5.5% GDP growth projection. This is not completely out of the range, but still seems to be very ambitious. In our opinion, the planned VAT revenues are rather overestimated and question marks surround certain one-off revenues too. Meanwhile, important tax changes (primarily, the transfer of social security contributions from employers to employees and the PTI cut) adds to uncertainties. Summing it up, we expect 3.8% GDP deficit under the current form of the plan, but similarly to 2017 correction measures may follow to keep the gap at the 3% ceiling. The long-term budget strategy points to a gradual consolidation in the following years. Nonetheless, we have doubts about the plausibility of these plans, particularly given the latest promises included in the updated governing programme of the new, Dancila cabinet. Among others, the updated programme foresees another one-percentage-point VAT rate cut starting from January 2019, gradual but significant pension hikes (around +60% until 2020), tax relief for certain professions, and lifting social transfers. The government will also analyse the modifications of the PTI system, including a tax relief for low-income individuals. In the absence of adjustment actions, these measures may lift the deficit to around 4% after 2018.

Headquarter Treasury Sales

Ionut Constandache

+40372 31 85 86 ionut.constandache@otpbank.ro

Corina Bejan

+40372 31 85 84 corina.bejan@otpbank.ro

Anamaria Toma

+40372 31 85 85 anamaria.toma@otpbank.ro

Cristian Bodirca

+40372 31 85 88 cristian.bodirca@otpbank.ro

Regional Treasury Sales

Szilamer Kozma - Cluj +40755 000 400 szilamer.kozma@otpbank.ro

Tudor Zaman - Bucuresti +40755 000 199 tudor.zaman@otpbank.ro

Alexandru Sabin - Arad +40730 577 959 alexandru.sabin@otpbank.ro

Andrei Sala – Brasov +40755 000 015 andrei.sala@otpbank.ro

Chief Economist Gergely Tardos +36 1 374 7273

tardosg@otpbank.hu

Analyst

Csaba Bálint

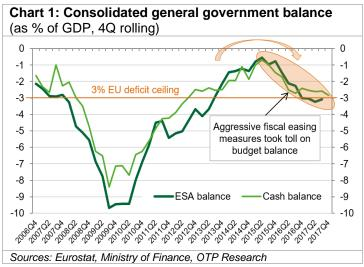
+4021 307 58 96 csaba.balint@otpbank.ro

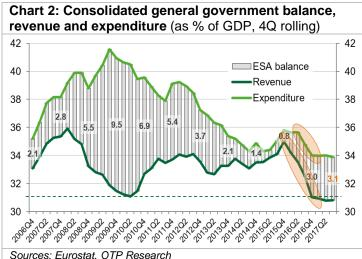
REPORT - GOVERNMENT DEFICIT

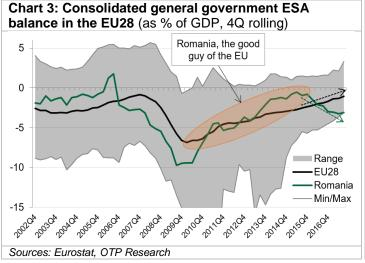


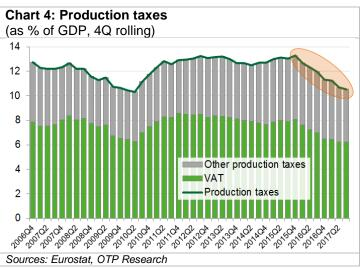
Nevertheless, the government looks to be committed to the target, and therefore, we do not expect a major slippage from the 3% target but risks have definitely increased. In the light of the latest statistics, as well as the old and new plans of the government, we maintain our opinion that Romania's key domestic risk is coming from the pro-cyclical fiscal policy. Beyond the size of the deficit, the revenue and expenditure structure is also a key issue. If decision-makers had maintained capital expenditures at the average level of the past decade (6.4% of GDP), the budget deficit would have risen above 5.5% at the end of Q3 2017, underscoring that a recalibration of policies would be welcome (including the enhancement of tax collection efficiency) in order to support Romania's growth potential. Equally importantly, under the preventive arm of the EU's Stability and Growth Pact, the country's government budget is already closely monitored by EU authorities, with the EC recommending 0.8 pps adjustment in 2018 relative to the 2017 gap. We recall that pro-cyclical fiscal policy in boom period adds to chances that austerity actions will have to be enforced when a downturn hits the economy. Undoubtedly, the low public debt is a strong point of the country (Charts 9 and10), but given the current domestic and external inflationary environment as well as due to concerns around the budget, financing costs are expected to increase.

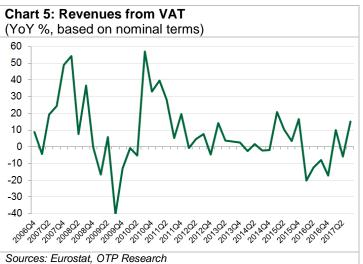
Chart set:

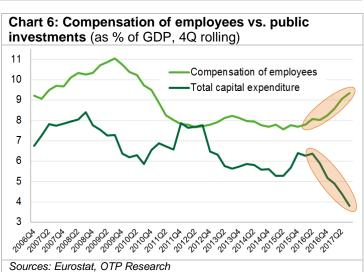






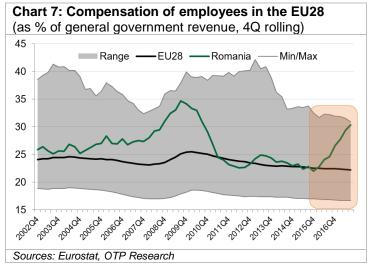


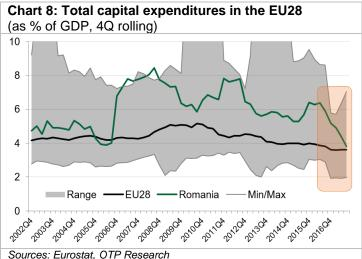


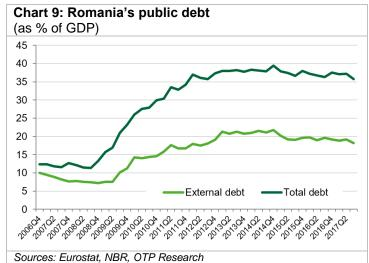


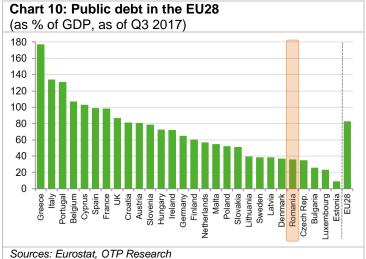
REPORT – GOVERNMENT DEFICIT











REPORT - GOVERNMENT DEFICIT



Disclaimer

OTP Bank Romania S.A. does not intend to present this document as an objective or independent explanation of the matters contained therein. This document a) has not been prepared in accordance with legal requirements designed to promote the independence of investment research, and b) is not subject to any prohibition on dealing ahead of the dissemination of investment research.

This communication does not contain a comprehensive analysis of the described issues. This report is issued for information purposes only and should not be interpreted as a suggestion, an invitation or an offer to enter into any transaction, as an investment advice, and it does not constitute legal, tax or accounting advice. Also it is not and should not be considered a recommendation for investment in financial instruments according to NSC Regulations no. 32/2006 and 15/2006.

Information herein reflects current market practices. Additional information may be available on request. This document is intended only for the direct and sole use of the selected customers of OTP Bank Romania S.A. Any form of reproduction or redistribution to any other person that the intended recipients, including publication in whole or in part for any purpose, must not be made without the express written agreement of OTP Bank Romania S.A. Although the information in this document has been prepared in good faith from sources which OTP Bank Romania S.A. believes to be reliable, we do not represent or warrant its accuracy and such information may be incomplete or condensed. The issuer of this report does not claim that the information presented herein is perfectly accurate or complete. However it is based on sources available to the public and widely believed to be reliable. Also the opinions and estimates presented herein reflect a professional subjective judgment at the original date of publication and are therefore subject to change thereafter without notice. Furthermore there can be no guarantees that any market developments will unfold as forecasted. Opinions and estimates constitute our judgment and are subject to change without notice.

OTP Bank Romania S.Á. may have issued reports that are different or inconsistent with the information expressed within this report and is under no obligation to update or keep current the information contained herein.

OTP Bank Romania S.A. may hold a position or act as market maker in the financial instrument of any issuer discussed herein or act as advisor or lender to such issuer. This document is not intended to provide the basis for any evaluation of the financial instruments discussed herein. In particular, information in this document regarding any issue of new financial instruments should be regarded as indicative, preliminary and for illustrative purposes only, and evaluation of any such financial instruments should be made solely on the basis of information contained in the relevant offering circular and pricing supplement when available. OTP Bank Romania S.A. does not act as a fiduciary for or an advisor to any prospective purchaser of the financial instruments discussed herein and is not responsible for determining the legality or suitability of an investment in the financial instruments by any prospective purchaser.

This report is not intended to influence in any way or to be considered a substitute to research and advice centred on the specific investment objectives and constraints of the recipient (including tax concerns) therefore investors should obtain individual financial advice. Before purchasing or selling financial instruments or engaging investment services, please examine the prospectuses, regulations, terms, agreements, notices, fee letters, and any other relevant documents regarding financial instruments or investment services described herein in order to be capable of making a well-advised investment decision. Please refer to your competent adviser for advice on the risks, fees, taxes, potential losses and any other relevant conditions before you make your investment decision regarding financial instruments or investment services described herein. OTP Bank Romania S.A. in compliance with the applicable law, assumes no responsibility, obligation, warranty or guarantee whatsoever for any direct or indirect damage (including losses arising from investments), or for the costs or expenses, detrimental legal consequences or other sanctions (including punitive and consequential damage) sustained by any natural or legal person as a result of the purchase or sale of financial instruments or engaging investment services described herein, even if OTP Bank Romania S.A. was warned of the possibility of such occurrences.

Figures described herein refer to the past and past performance is not a reliable indicator of future results. Investments in financial instruments carry a certain degree of risk (fluctuation of share prices, uncertainty of dividend, yields and / or profits, exchange rate fluctuations, etc.). The capital invested is not guaranteed, investment gains, usually assumed proportionate to risk, and past performance of financial instruments is not a guarantee for future performance.

Please note that the Internet is not a secure environment and OTP Bank Romania S.A. does not accept any liability for any loss caused by the result of using this report in a form altered or delayed by the wilful or accidental interception, corruption or virus infection.

All rights reserved – OTP Bank Romania S.A. (registered seat: Street Buzesti, no. 66-68, 1st district Bucharest, Romania; company registration number: 01-10-041585; NBR registration no RB-PJR-40-028/1999; for further information please refer to: https://www.otpbank.ro/en).

This document has been provided to the recipients upon their prior request. Your abovementioned permission may be withdrawn by an e-mail addressed to csaba.balint@otpbank.ro or a written mail addressed to OTP Bank Romania S.A , Buzesti Street, no. 66-68, 1st district, Bucharest, Romania. Please refer to your name and e-mail address in both cases.