

REPORT ON GOVERNMENT DEFICIT

31 July 2018

Rising public wages and social benefits put further pressure on Romania's budget balance The 3% deficit target seems to be particularly challenging

- In the first quarter of 2018, Romania's government budget balance registered an annualised deficit of 4.2% (ESA methodology; seasonally adjusted data), according to a Eurostat report. Our in-house estimation showed a somewhat lower gap of 3.9%. However, annualised quarterly statistics can be quite volatile, particularly in the case of Romania. Nevertheless, the four-quarter rolling balance, a better indicator for identifying long-term trends, also showed 3.3% deficit, up from Q4' 2.9% (see Chart 1). This level was the highest in the EU (Chart 3). In addition, timelier cash-flow-based statistics suggest that the worrisome trend might have continued in Q2 too (Chart 1), as the rising public wage bill and increased social benefits put further pressure on the government budget. The good news is that Romania's public debt remained relatively low, slipping below the 35% threshold (Charts 2 & 4).
- Regarding the broader picture, we reiterate that owing to a series of painful austerity measures, Romania's budget deficit had been reduced remarkably after the financial crisis. Nevertheless, the deficit marked a turning point in 2015 when policy makers started to utilize the created fiscal room and cyclical revenues mainly for tax cuts and public wage hikes, while scaling back investment. Simultaneously, gross savings (the difference between current revenues and current expenditures), dipped into negative territory (Chart 5). In effect, this means that authorities have to seek financing not only for investment but even for a portion of operational expenditures and social transfers, a rather unusual occurrence at the expansion stage of the economic cycle. Due to the budget's strongly pro-cyclical feature and its unfavourable structure, fiscal policy remains the main macroeconomic risk in Romania.
- After hitting a multi-year record low in the second half of 2017, general government revenues
 picked up in Q1 (by around 0.4 percentage points; see Chart 6), primarily bolstered by the tight
 labour market. However, it is important to underscore that the revenue side of the budget
 remained a weak point, particularly compared to revenue ratios seen elsewhere in the EU
 (Chart 7).
- In Q1, net social contributions continued to increase, reaching 9.8% of GDP, up from 9.3% in the previous quarter. On the one hand, this advance was supported by higher salaries. We note that the growth pace of average net wages in the economy lost some momentum in Q1 (11.6% YoY vs. 12.9% YoY in Q4), but still exceeded that of nominal GDP (around 10%). Meanwhile, the number of employees kept rising too, with a positive effect on budget revenues. At the same time, the latest tax changes also provided a boost for social contributions. The modification of the fiscal code was close to a zero-sum game, but it caused shifts in the structure of revenues. As of January 2018, the burden of social contributions was transferred, almost entirely, from employers to employees and the personal income tax (PIT) was lowered from 16% to 10%. In order to offset the negative effect of the sudden jump in households' social contribution ratio and keep net salaries at least flat, employers were urged to raise gross wages by around 20%. The increased base for tax calculation purposes resulted in higher revenues from social contributions (Chart 8). On the other hand, the lowered PIT rate contained revenues from income taxes.
- At the beginning of 2018, levies on production and trade decreased too, as VAT revenues dipped by 0.1 pp, to 6.1% of GDP. This could be the result of low efficiency of collection and a deceleration in households' consumption expenditures. The other key lines of the revenue side were broadly unchanged.
- The expenditure side of the budget became even more worrisome as expenditures pointed to a sizeable upswing (+0.8 pps), exceeding 34% of GDP (Chart 6). The pick-up was mainly due to the rising compensation of employees and to higher social transfers. We reiterate that as a share of GDP, public wages are broadly in line with EU standards (close to 10%), however compared to budget revenues they are out of the range by a wide margin (Chart 10). We also recall that in the past few years reducing public investments was the key instrument to counteract the increasing bill of wages and social benefits. However, this was not the case in Q1 (Chart 9) when total capital expenditures remained flat, first of all owing to the acquisition of a Patriot missile system. It should be also added that public investment, measured as a share of GDP, remained below the EU average (Chart 11). This is expected to limit Romania's potential economic growth rate over the long term.

Treasury Sales Team +40 372 31 85 88 sales.treasury@otpbank.ro

Chief Economist Gergely Tardos

+36 1 374 7273 tardosg@otpbank.hu

Analyst

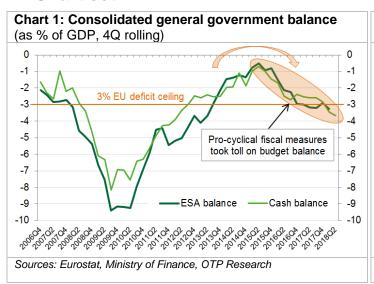
Csaba Bálint +4021 307 58 96 csaba.balint@otpbank.ro

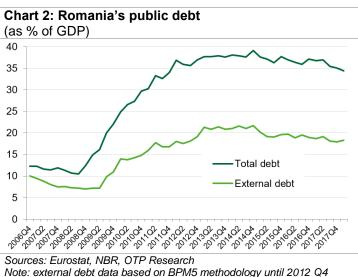
REPORT – GOVERNMENT DEFICIT

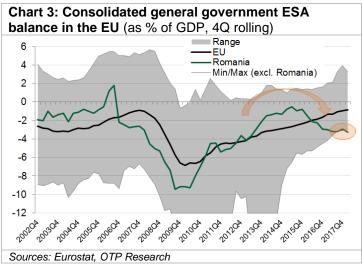


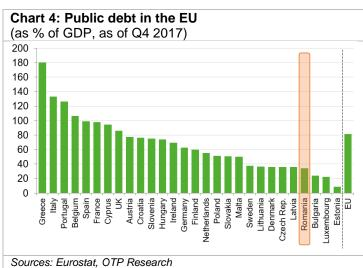
- Timelier Q2's cash-flow-based budget statistics provided a warning sign too, with the gap hitting 1.6% of GDP in the
 period of January-June 2018 (Chart 12). This widening was again due to the increasing wage bill and social benefits,
 while higher borrowing costs also started to weigh. With another 10% pension hike on 1 July, the outlook seems to be
 even more challenging.
- Summing it up, we think that in the absence of adjustment actions, this year's budget deficit could reach around 3.8% of GDP. However, implementing correction measures is quite likely in order to keep the gap close to the 3% target. We recall that policy makers scaled back public investment, re-introduced the special duty on fuels, while asking for extra dividends from majority-state-owned companies also helped in the second half of 2017. Nonetheless, the latest statistics indicated that this year's job is more challenging, therefore we see higher risk of a deviation from the target.

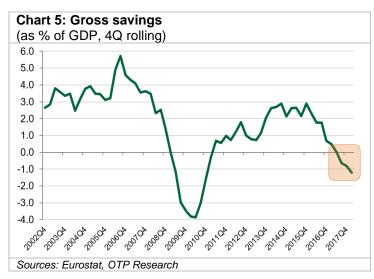
Chart set:

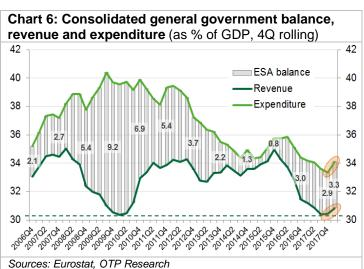






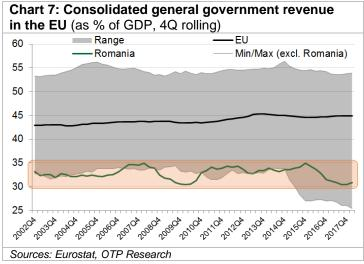


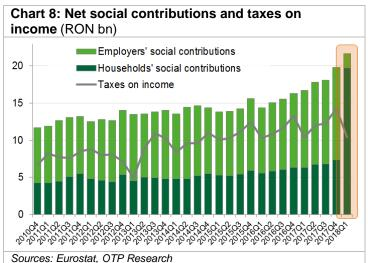


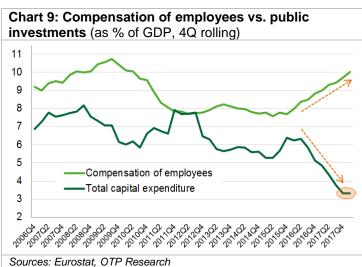


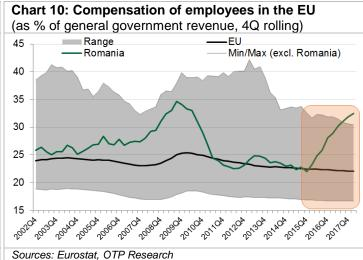
REPORT - GOVERNMENT DEFICIT

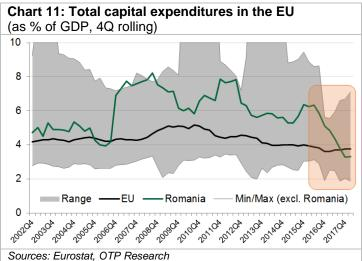


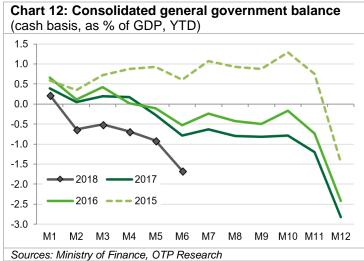












REPORT - GOVERNMENT DEFICIT



Disclaimer

OTP Bank Romania S.A. does not intend to present this document as an objective or independent explanation of the matters contained therein. This document a) has not been prepared in accordance with legal requirements designed to promote the independence of investment research, and b) is not subject to any prohibition on dealing ahead of the dissemination of investment research.

This communication does not contain a comprehensive analysis of the described issues. This report is issued for information purposes only and should not be interpreted as a suggestion, an invitation or an offer to enter into any transaction, as an investment advice, and it does not constitute legal, tax or accounting advice. Also it is not and should not be considered a recommendation for investment in financial instruments according to NSC Regulations no. 32/2006 and 15/2006.

Information herein reflects current market practices. Additional information may be available on request. This document is intended only for the direct and sole use of the selected customers of OTP Bank Romania S.A. Any form of reproduction or redistribution to any other person that the intended recipients, including publication in whole or in part for any purpose, must not be made without the express written agreement of OTP Bank Romania S.A. Although the information in this document has been prepared in good faith from sources which OTP Bank Romania S.A. believes to be reliable, we do not represent or warrant its accuracy and such information may be incomplete or condensed. The issuer of this report does not claim that the information presented herein is perfectly accurate or complete. However it is based on sources available to the public and widely believed to be reliable. Also the opinions and estimates presented herein reflect a professional subjective judgment at the original date of publication and are therefore subject to change thereafter without notice. Furthermore there can be no guarantees that any market developments will unfold as forecasted. Opinions and estimates constitute our judgment and are subject to change without notice.

OTP Bank Romania S.A. may have issued reports that are different or inconsistent with the information expressed within this report and is under no obligation to update or keep current the information contained herein.

OTP Bank Romania S.A. may hold a position or act as market maker in the financial instrument of any issuer discussed herein or act as advisor or lender to such issuer. This document is not intended to provide the basis for any evaluation of the financial instruments discussed herein. In particular, information in this document regarding any issue of new financial instruments should be regarded as indicative, preliminary and for illustrative purposes only, and evaluation of any such financial instruments should be made solely on the basis of information contained in the relevant offering circular and pricing supplement when available. OTP Bank Romania S.A. does not act as a fiduciary for or an advisor to any prospective purchaser of the financial instruments discussed herein and is not responsible for determining the legality or suitability of an investment in the financial instruments by any prospective purchaser.

This report is not intended to influence in any way or to be considered a substitute to research and advice centred on the specific investment objectives and constraints of the recipient (including tax concerns) therefore investors should obtain individual financial advice. Before purchasing or selling financial instruments or engaging investment services, please examine the prospectuses, regulations, terms, agreements, notices, fee letters, and any other relevant documents regarding financial instruments or investment services described herein in order to be capable of making a well-advised investment decision. Please refer to your competent adviser for advice on the risks, fees, taxes, potential losses and any other relevant conditions before you make your investment decision regarding financial instruments or investment services described herein. OTP Bank Romania S.A. in compliance with the applicable law, assumes no responsibility, obligation, warranty or guarantee whatsoever for any direct or indirect damage (including losses arising from investments), or for the costs or expenses, detrimental legal consequences or other sanctions (including punitive and consequential damage) sustained by any natural or legal person as a result of the purchase or sale of financial instruments or engaging investment services described herein, even if OTP Bank Romania S.A. was warned of the possibility of such occurrences.

Figures described herein refer to the past and past performance is not a reliable indicator of future results. Investments in financial instruments carry a certain degree of risk (fluctuation of share prices, uncertainty of dividend, yields and / or profits, exchange rate fluctuations, etc.). The capital invested is not guaranteed, investment gains, usually assumed proportionate to risk, and past performance of financial instruments is not a guarantee for future performance.

Please note that the Internet is not a secure environment and OTP Bank Romania S.A. does not accept any liability for any loss caused by the result of using this report in a form altered or delayed by the wilful or accidental interception, corruption or virus infection.

All rights reserved – OTP Bank Romania S.A. (registered seat: Street Buzesti, no. 66-68, 1st district Bucharest, Romania; company registration number: 01-10-041585; NBR registration no RB-PJR-40-028/1999; for further information please refer to: https://www.otpbank.ro/en).

This document has been provided to the recipients upon their prior request. Your abovementioned permission may be withdrawn by an e-mail addressed to newsletters@otpbank.ro or a written mail addressed to OTP Bank Romania S.A , Buzesti Street, no. 66-68, 1st district, Bucharest, Romania. Please refer to your name and e-mail address in both cases.